

J.P. Morgan Chase Non-Deal Roadshow New York, NY

Prepared For: Investor Relations (Nasdaq: CHDN)

June 6-7, 2018

Bill Carstanjen, Chief Executive Officer Marcia Dall, EVP and Chief Financial Officer Nick Zangari, VP – Treasury, Investor Relations, and Risk Mgmt.

Forward-Looking Statements

Information set forth in this press release contains various "forward-looking statements" within the meaning of Section 27A of the Securities Act of 1933 and Section 21E of the Securities Exchange Act of 1934. The Private Securities Litigation Reform Act of 1995 (the "Act") provides certain "safe harbor" provisions for forward-looking statements. All forward-looking statements made in this press release are made pursuant to the Act.

The reader is cautioned that such forward-looking statements are based on information available at the time and/or management's good faith belief with respect to future events, and are subject to risks and uncertainties that could cause actual performance or results to differ materially from those expressed in the statements. Forward-looking statements speak only as of the date the statement was made. We assume no obligation to update forward-looking information to reflect actual results, changes in assumptions or changes in other factors affecting forward-looking information. Forward-looking statements are typically identified by the use of terms such as "anticipate," "believe," "could," "estimate," "expect," "intend," "may," "might," "plan," "predict," "project," "seek," "should," "will," and similar words, although some forward-looking statements are expressed differently.

Although we believe that the expectations reflected in such forward-looking statements are reasonable, we can give no assurance that such expectations will prove to be correct. Important factors that could cause actual results to differ materially from expectations include the following: the effect of economic conditions on our consumers' confidence and discretionary spending or our access to credit; additional or increased taxes and fees; the effect of changes in tax laws on CDI or an investment in our shares, including as a result of changes made pursuant to recently enacted U.S. tax legislation; public perceptions or lack of confidence in the integrity of our business; loss of key or highly skilled personnel; restrictions in our debt facilities limiting our flexibility to operate our business; general risks related to real estate ownership, including fluctuations in market values and environmental regulations; catastrophic events and system failures disrupting our operations, including the impact of natural and other disasters on our operations and our ability to obtain insurance recoveries in respect of such losses; inability to identify and complete acquisition, expansion or divestiture projects, on time, on budget or as planned; difficulty in integrating recent or future acquisitions into our operations; legalization of online real money gaming in the United States, and our ability to capitalize on and predict such legalization; the number of people attending and wagering on live horse races; inability to respond to rapid technological changes in a timely manner; inadvertent infringement of the intellectual property of others; inability to protect our own intellectual property rights; security breaches and other security risks related to our technology, personal information, source code and other proprietary information, including failure to comply with regulations and other legal obligations relating to receiving, processing, storing and using personal information; payment- related risks, such as chargebacks for fraudulent credit card use; compliance with the Foreign Corrupt Practices Act or applicable money-laundering regulations; work stoppages and labor issues; difficulty in attracting a sufficient number of horses and trainers for full field horseraces; inability to negotiate agreements with industry constituents, including horsemen and other racetracks; personal injury litigation related to injuries occurring at our racetracks; the inability of our totalisator company, United Tote, to maintain its processes accurately, keep its technology current or maintain its significant customers; weather conditions affecting our ability to conduct live racing; increased competition in the horseracing business; changes in the regulatory environment of our racing operations; declining popularity in horseracing; seasonal fluctuations in our horseracing business due to geographic concentration of our operations; increased competition in our casino business; changes in regulatory environment of our casino business; development and expansion of casinos is costly and susceptible to delays, cost overruns and other uncertainties; concentration and evolution of slot machine manufacturing and other technology conditions that could impose additional costs; impact of further legislation prohibiting tobacco smoking; geographic concentration of our casino business; changes in regulatory environment for our advanced deposit wagering business; increase in competition in the advanced deposit wagering business; inability to retain current customers or attract new customers to our advanced deposit wagering business; uncertainty and changes in the legal landscape relating to our advanced deposit wagering business; and failure to comply with laws requiring us to block access to certain individuals could result in penalties or impairment in our ability to offer advanced deposit wagering.



Agenda

- Company Overview and Key Credit Highlights
- Segment Overviews and Growth Strategies
 - Racing / Kentucky Derby
 - TwinSpires
 - Casino
- Additional Growth Opportunities
- Financial Overview

Company Overview

Churchill is an industry-leading entertainment company with iconic, diversified assets



Racing ... namesake, Churchill Downs hosts the longest continuously held annual sporting event in the U.S., The Kentucky Derby



Casinos ... nine casinos & four hotels with ~10,000 gaming positions located in eight states



TwinSpires ... the largest³, legal online wagering platform for horseracing in the U.S., **TwinSpires.com**

¹ Includes MVG, 50% owned Ohio joint venture; Saratoga Casino Hotel New York; and Saratoga Casino Black Hawk, 25% owned New York and Colorado equity investments, respectively and Ocean Downs in Berlin, MD, a 62.5% owned equity investment

² Includes MVG; and Saratoga, NY video lottery terminals. Includes slots, video poker and table games at other properties

³ Based on annual / quarterly figures released by Oregon Racing Commission for 3/31/18

Churchill Downs Has Established a National Footprint of Diversified Assets



Key Investment Highlights

1

Industry-leading, diversified business model with iconic assets

- Iconic Kentucky Derby continues to set all-time records
- TwinSpires is the largest legal online wagering platform for horseracing in the U.S.
- Nine casinos² and four hotels with ~10,000 gaming positions³ in eight states and 11 off-track betting facilities (OTBs) offering Video Poker

7

Organic growth opportunities with disciplined investment spending

- Kentucky Derby capital investments to enhance guest experience and improve economics
- TwinSpires organic growth driven by best-in-class racing content access and data driven marketing strategy that capitalizes on major race dates including the Kentucky Derby
- Casino Multiple, smaller bets in various geographies provides for solid growth with opportunities for additional tuck-in acquisitions and potential Sports Betting / iGaming expansion as states liberalize laws
- Expansion into historical racing machines provides new growth potential in Kentucky
- Option on gaming expansion at existing property in Illinois and valuable Florida real estate

3

Strong balance sheet and financial performance

- Strong free cash flow generation with disciplined maintenance capital spending
- Conservatively levered with capacity to pursue strategic options including reinvestment in organic growth, M&A activity, dividends, and share repurchases

4

Proven management team

- Diverse backgrounds with multi-industry, technology and international experience
- Successful track record of integrating new businesses
- Proven record of disciplined capital allocation, revenue and earnings growth

Based on annual / quarterly figures released by Oregon Racing Commission for 12/31/17

² Includes MVG, 50% owned Ohio joint venture; Saratoga Casino Hotel New York; and Saratoga Casino Black Hawk, 25% owned New York and Colorado equity investments, respectively and Ocean Downs in Berlin, MD, a 62.5% owned equity investment

³ Includes MVG; and Saratoga, NY video lottery terminals. Includes slots, video poker and table games at other properties

Experienced, Proven Management Team



Bill Carstanjen **Chief Executive Officer** • Formerly with GE Capital

- Named CDI's 12th CEO in Aug 2014
- Served as COO from Jan 2009 to Mar 2011, President & COO from Mar 2011 to Aug 2014, with CDI for ~12 years total
- M&A background with Cravath, Swaine & Moore LLP and GE
- Previously led legal and development teams
- Columbia Law School



Bill Mudd President & COO

- Named Chief Operating Officer in Sept 2015, named President in Aug 2014
- Previously served as CFO from Oct 2007 to Oct 2015
- Leads operations and IT teams
- 15 year multi-industry, multi-business background with GE
- International experience
- Former Captain in the U.S. Army Reserves
- B.A. in Mathematics; M.B.A



Marcia Dall **EVP & CFO**

- Named Chief Financial Officer in Oct 2015
- Leads finance, accounting, FP&A, treasury, risk management, IR and capital management
- 30+ year multi-industry background
- Formerly with GE in various finance and operations positions over 20+ year tenure
- Previously public company CFO (6 years) for Erie Insurance Group / Erie Indemnity (Nasdag: ERIE)
- B.S. in Accounting; Masters of Management; CPA

Agenda

- Company Overview and Key Investment Highlights
- Segment Overviews and Growth Strategies
 - Racing / Kentucky Derby
 - TwinSpires
 - Casino
- Additional Growth Opportunities
- Financial Overview

Racing / Kentucky Derby Segment Overview and Growth Strategy

The Kentucky Derby is an Iconic and Irreplaceable Asset

Churchill Downs Racetrack is a national historic landmark

- 189 acres in Louisville, Kentucky
- Home of the Kentucky Derby and Kentucky Oaks since 1875
- 144 consecutive years of iconic KY Derby, the longest continuously held major American sporting event and first leg of Triple Crown series

Our guests want to experience a piece of history - a piece of the mystique and magic of Churchill Downs

- History & Tradition "Historic Americana"
- Aspirational "Sophisticated Luxury"
- Spectacle "Contagious Excitement"

Kentucky Derby Week continues to set records

- Derby Week in 2018 delivered the 9th consecutive year of record Adjusted EBITDA
- Strong 2018 Derby Week attendance of 375,346 was the 2nd highest all-time despite challenging weather
- Derby Week all sources wagering of \$311 million represented 4th consecutive all-time high











The Kentucky Derby Guest Profile

Attracts guests from across the U.S. and internationally

- 58% of our 2018 customers were from outside of Kentucky
- Attracted customers from all 50 states, DC, and 16 different countries

Attracts interest from all demographics²

- Reserved seating guests have an average age of 53 with annual household income of ~\$140k and net worth of ~\$1.4 million
- General admission attendance ... Average age is 35 with 45% of attendees having attained a college degree and 49% traveled over 200 miles
- Kentucky Derby Instagram and Facebook followers ~70% are female, most significant age cohort of followers between 25-44

Attracts more than just racing fans²

- 34% attend for the social experience
- 31% attend to experience the history and tradition of the Derby









¹ Excludes General Admission Customers on the Day of Derby

² Source: Internal 2016 Net Promoter Score Survey

The Kentucky Derby Offers Diverse Experiences

Multiple ticketing options makes the Derby attainable for all income levels

Suite and Mansion: Guests enjoy exclusive dining with concierge services (~3% of attendance and ~30% of ticket revenue)

Dining: Guests enjoy a broad range of experiences from multi-course plated offerings in the Turf Club to a chef's buffet all with premium bar options (~10% of attendance and ~28% ticket revenue)

Reserved Seating: Fans enjoy stunning views of the world's most legendary racetrack from private boxes, stadium, or bleacher seats (~24% of attendance and ~35% of ticket revenue)

General Admission: Patrons can access the paddock and infield. Viewing is available on the world's largest 4K video board that is bigger than three NBA basketball courts (over 60% of attendance and <10% of ticket sales)

Derby is more than a day, it's a week long experience
Kentucky Horse Farm & Bourbon tours



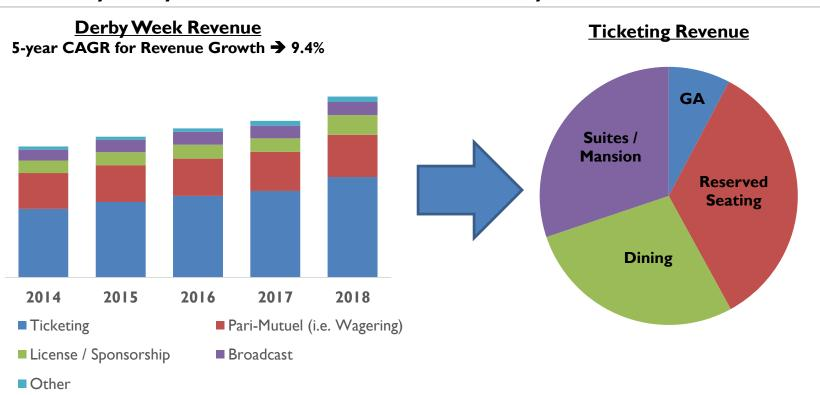


Kentucky Derby Festival



A non-affiliated 501c3, the KY Derby Festival, "stretches the fastest two minutes in sports into a month long party" complete with 70 events attended by over 1.5 million people including one of America's largest firework shows, a Marathon, a steamboat and hot air balloon race.

The Kentucky Derby - Sources of Growth and Profitability



Premium seats (~59,000) are largest contributor to revenue

- Over a third of reserved seats are under non-cancellable contracts with staggered expirations of typically 3-7 years through personal seat licenses, suite contracts, and other agreements
- Remaining reserved seats are sold in advance of the event, typically early in the year
- Demand for premium tickets continues to exceed supply

The Kentucky Derby - Strategic Investments

Over \$85 million in major capital improvements over the last 8 years

2010 – Permanent Lighting for Track

2013 – Paddock Plaza and The Mansion

2014 – Big Board and Grandstand Pavilion

2015 - Winners Circle Suites and

The Courtyard

2016 – Stakes Room and Turf Club

2017 – Loft at Aristides Lounge and

2nd Floor Clubhouse

CDI has made significant capital investments to enhance the Kentucky Derby guest experience and improve economics

2018 Starting Gate Suite Project

\$37 million capital expansion project completed for 2018 Derby & Oaks

New Seats

1,140	Private Suites Tickets
576	Dining Room Tickets
110	Grandstand Seats
1,826	New Seats





The Kentucky Derby - Colonnade, Parking, and Transportation Project

Phase I of \$32 million investment completed ... Phase II to be completed prior to 2018 Breeders' Cup









The Kentucky Derby - Additional Growth Opportunities

NBC

Long-term contract with flagship television partner

10-year Television Rights contract with NBC through 2025

Ratings for the Kentucky Derby hit high marks

- 2018 Kentucky Derby delivered 15 million viewers marking the sixth consecutive year and eighth time in 10 years that viewership averaged at least 15 million viewers
- The broadcast was shown in 199 international territories with an international TV household reach of 318 million
- NBC Sports Digital's presentation of the Kentucky Derby ranks as the most-streamed Kentucky Derby ever, delivering 11.7 million minutes, up 27% from last year. The stream also delivered a record 337,000 unique users.

Sponsorships

Presenting sponsor of Kentucky Derby

 5-year agreement with Brown-Forman (Woodford Reserve)

Presenting sponsor of Kentucky Oaks

Longines agreement through 2022

Our strategy is to align with partners that exemplify the Kentucky Derby

Road to the Kentucky Derby

Japan

- Historically closed market opened in 2016
- Horses compete for one Derby starting position through three Japanese races

European

- Announced in 3rd Quarter of 2017
- Horses compete for one Derby starting position through seven European races
- European Road winner participated in the 2018 Derby

All Other Racing Overview

Racing segment includes 3 additional Thoroughbred Racetracks

Each CDI racetrack has history and importance in their respective communities

- Arlington is located on valuable land and is an attractive potential gaming option
- Calder leases racing operations to The Stronach Group and operates gaming facilities in an attractive location
- Fair Grounds is a central part of New Orleans city life, hosting the Jazz Festival and operating an on-site slot facility

Arlington International Racecourse



- 336 acres in western Chicago suburb, Arlington Heights
- Operates 12 OTB's
- 20 minutes from O'Hare airport
- Metra commuter train stop on property - easy access to other suburbs & Chicago
- Rich history with the "Arlington Million"

Calder Race Course



- 170 acres in Miami Gardens, FL with convenient access off FL Turnpike
- Near Hard Rock Stadium Home of the NFL's Miami Dolphins
- The Stronach Group leases racing operations through 2020, driving improved Racing Ops profitability
- 2016 sale of 61 excess acres for ~\$434k per acre

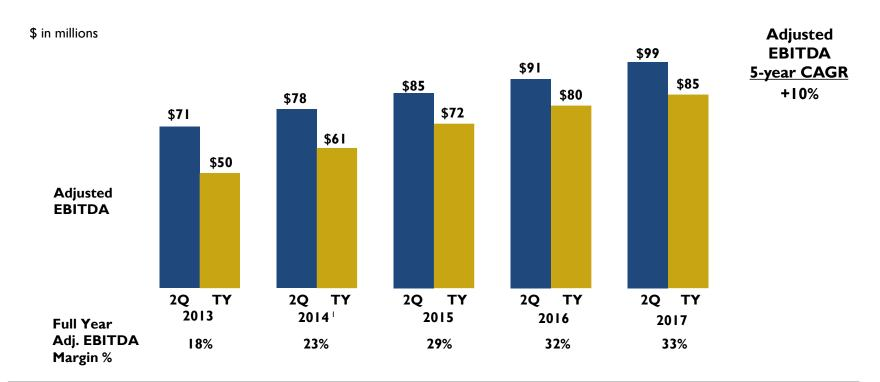
Fair Grounds Race Course



- 145 acres in New Orleans
- VSI is the owner and operator of 12 OTB's of which 11 have video poker machines
- Home of the "Louisiana Derby" & runs a quarter horse race meet
- New Orleans Jazz Festival host since 1972



Kentucky Derby Primary Driver of Annual Growth in Racing Segment



2018 Kentucky Derby Week Adjusted EBITDA reflected another record with an expected \$11-\$13 million of growth over last year including approximately \$2.5 million of favorability related to the adoption of the new revenue accounting standard ASC 606.

¹ Beginning in July 2014, Adj. EBITDA was impacted by the leasing of Racing Ops at Calder (FL)

TwinSpires Segment Overview and Growth Strategy

TwinSpires Overview

TwinSpires is the largest, legal mobile betting operator in the US

- Launched in 2007
- Accepts wagers from residents of 40 states
- Official mobile betting partner of the Kentucky Derby, the Breeders Cup World Championships, and Churchill Downs Racetrack
- Multiple wagering interfaces ... Available on any device including iOS and Android apps

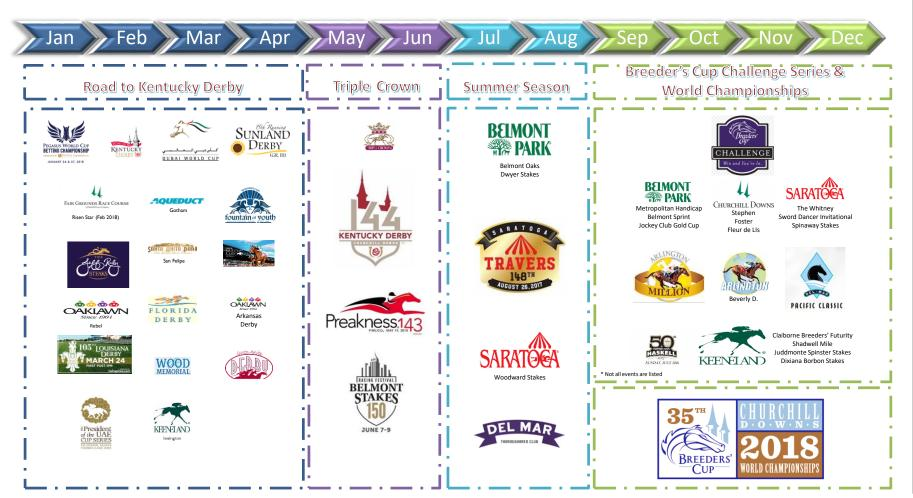


Delivers handicapping data, live race video, and best in class betting BET ANYWHERE, ANYTIME Bet on race tracks all over the world anywhere and anytime. TOP RACING DATA Leading source of online horse racing data. Leading source of online horse racing data.

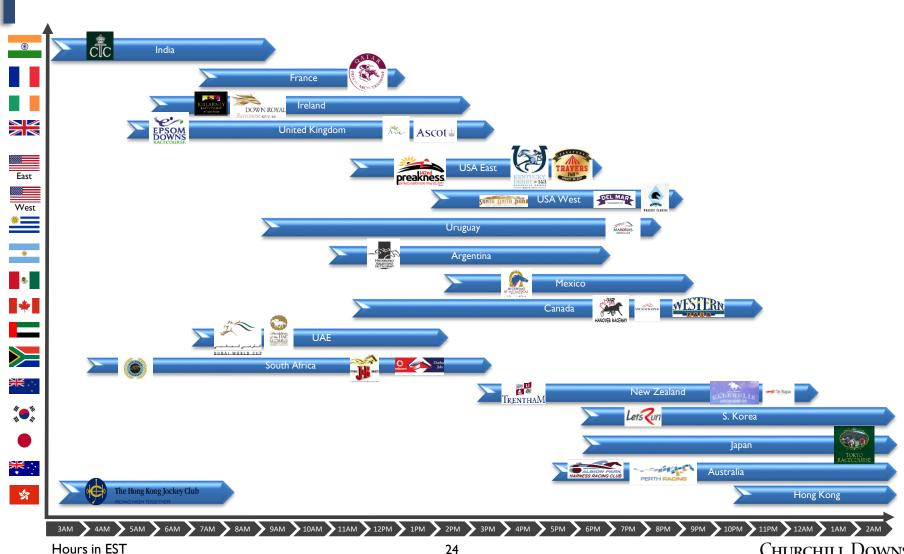


TwinSpires Racing Content

TwinSpires offers betting on 132,000 races at 330 racetracks 365 days a year




TwinSpires offers betting 24/7 from 16 countries



TwinSpires Growth Enhanced by Data and Linkage to Derby

We leverage data to drive...







We have the unique ability to create once in a lifetime experiences at the KY Derby





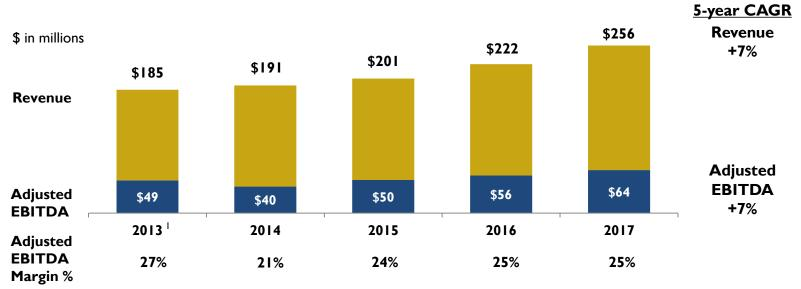




Behind-the-Scene Tours

TwinSpires Segment Financial Overview

TwinSpires delivers strong growth in Adj. EBITDA





¹ In 1H 2013, TwinSpires stopped taking wagers from Illinois residents until June 2013 when Illinois resident wagering resumed with passage of new law. In September 2013, TwinSpires stopped taking wagers from Texas residents after court ruling upheld a Texas law requiring all wagering to take place at racetracks

Casino Segment Overview and Growth Strategy

Wholly Owned Casinos – Casino Segment

Wholly Owned Casino Properties

We own and operate five casinos and 3 hotels

Calder Casino

- Facility opened in January 2010
- Located in Miami Gardens, FL, near Hard Rock Stadium
- Convenient location off FL Turnpike
- Approximately 1,090 slot machines
- Expanded smoking patio opened May 2018



Oxford Casino

- Purchased in July 2013
- Located in Oxford, ME
- ~970 slot machines, 28 table games
- Expanded gaming floor completed and new 107 room hotel opened November 2017



Fair Grounds Slots & Video Poker

- Slots facility opened in October 2008
- Located in New Orleans, LA
- ~620 slot machines at FG Slots
- VSI is the owner and operator of I2 OTB's across southeast LA of which II have ~880 video poker machines



Harlow's Casino Resort & Spa

- Purchased in December 2010
- Located in Greenville, MS
- ~730 slot Machines, 15 table games
- 105-room attached hotel



Riverwalk Casino Hotel

- Purchased in October 2012
- Located in Vicksburg, MS
- ~650 slot machines, I5 table games
- Five-story, 80-room attached hotel



Equity Investments in Casinos – Casino Segment

Equity Investments in Casino Properties

We have equity investments in four casinos and one hotel

Miami Valley Gaming (50% Equity Investment)



- Opened in Dec 2013
- Located in Lebanon, OH (North of Cincinnati, south of Dayton)
- ~1,830 video lottery terminals
- Joint venture (50/50) with Delaware North



Saratoga Casino & Raceway (25% Equity Investment)



- Purchased 25% stake in Oct 2015
- Located in Saratoga Springs, NY
- ~1,700 video lottery terminals
- Casino operations managed by CDI
- \$40 million hotel, multi-purpose facility and Morton's Steakhouse opened in 2016



Saratoga Black Hawk (25% Equity Investment)



- Purchased 25% stake in Nov 2016
- Located in Black Hawk, Colorado
- ~460 slots, 9 tables



The Casino at Ocean Downs (62.5% Equity Investment)



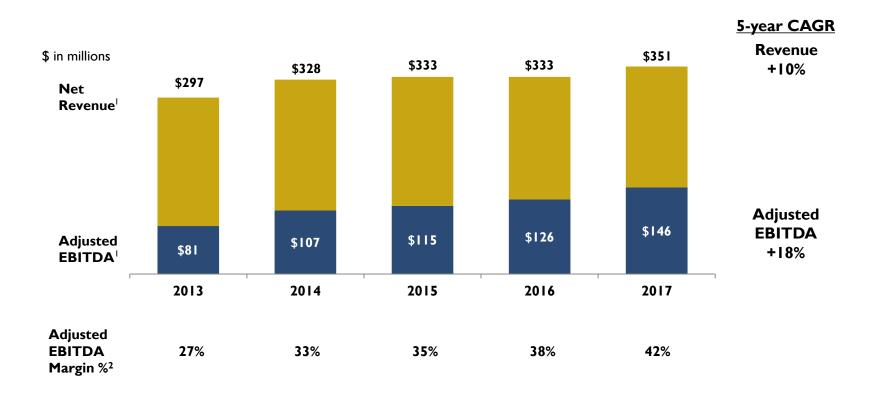
- Purchased 50% equity stake in January 2017, coupled with 25% ownership of Saratoga partner that owns the other 50% stake, results in overall 62.5% equity ownership
- Located in Berlin, MD, near Ocean City
- Harness racetrack opened in 1949, Casino opened in 2010
- ~600 video lottery terminals and 10 table games
- Added 10 table games and 100 VLTs on December 29, 2017
- Realized an effective 10 percentage point tax reduction starting August, 2017 by purchasing 800 slot machines from the state of Maryland





Casino Segment Financial Overview

Multiple, smaller bets in various geographies provides for solid growth profile



¹ Net revenue does not include the net revenue of our equity investments in casino properties. Adj. EBITDA includes Churchill Down's portion of the Adj. EBITDA of our equity investments in casino properties based on our ownership percentage.

² Our Adjusted EBITDA margins excluding corporate overhead are 29.5%, 29.8%, 31.1%, 31.5% and 31.5% for 2013, 2014, 2015, 2016 and 2017, respectively, when our equity investments in casino properties are excluded from Adj. EBITDA.

Acquisition of Presque Isle and Lady Luck Casinos

Recently announced \$229.5 million definitive purchase agreement to acquire ...



- Opened in July 1994 in Vicksburg, Mississippi
- ~620 slot machines, 9 table games and 89-room hotel
- 25,000 sq. ft. of gaming space, banquet hall, and over 2,000 sq. ft. of meeting space
- Opportunity for dual-property synergies with Riverwalk in the Vicksburg market
- Expected to close 2H'18





- Opened in February 2007 in Erie, Pennsylvania
- Operates ~1,600 slot machines, 32 table games and a 7 table poker room on a 272 acre site
- Conducts ~100 live thoroughbred race dates each year
- 153,400 sq. ft. facility
- Potential PA Sports Betting / iGaming opportunity
- Conditioned on closing of Lady Luck transaction
- Expected to close 2H'18



8.2X properties' TTM EBITDA, net of cash acquired ... immediately accretive to EPS Opportunity to scale gaming portfolio and potential Sports Betting/iGaming upside

Agenda

- Company Overview and Key Investment Highlights
- Segment Overviews and Growth Strategies
 - Racing / Kentucky Derby
 - TwinSpires
 - Casino
- Additional Growth Opportunities
- Financial Overview

Growth Opportunities

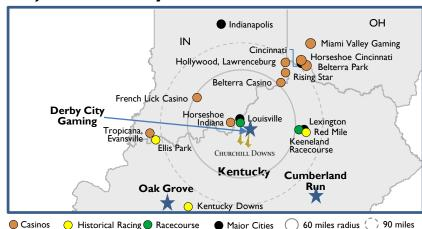
Historical Racing Gaming Opportunities in Kentucky

Background on historical racing machines ("HRM") in Kentucky

- In 2010, Kentucky's Horse Racing Commission enacted regulations to permit wagering on historical horse races on electronic HRM terminals in Kentucky
- In 2011, Kentucky Downs opened the state's first HRM facility
- Ellis Park followed in 2012 and a facility jointly owned by Keeneland and Red Mile opened in 2015

Three opportunities we are pursuing ...

- Derby City Gaming Louisville (see next page)
- Announced partnership with Keeneland to pursue two additional HRM licenses
 - "Cumberland Run" Corbin, KY
 - \$24 million potential investment up to 250 machines
 - Construction of proposed racetrack and related facilities will commence upon approval of initial pari-mutual racing license
 - Oak Grove, Christian County, KY ... southern area of state near Nashville. Tennessee border
 - \$60 million potential investment up to 600 machines
 - Construction of proposed racetrack and related facilities will commence upon approval of initial pari-mutual racing license





Derby City Gaming

Derby City Gaming is on schedule to open Fall 2018

- \$60 million historical racing machine ("HRM") facility
- 85,000 square feet with approximately 600 machines
- Two food venues, including a feature bar, and an outdoor gaming patio
- Sized to easily add up to 300 more machines

Partnering with Ainsworth Game Technology

- Recently announced partnership with Ainsworth to produce innovative and competitive games
- Will produce a catalog of historical racing games on a range of cabinets
- Long-term, mutually beneficial agreement

Derby City is the first HRM facility in Louisville

- Conveniently located off I-264 and close to I-65, about 5 miles east of Churchill Downs Racetrack
- Louisville metropolitan areas has a population of ~1.3 million
- Link to Churchill Downs Racetrack already supporting positive word-of-mouth





Sports Betting / iGaming Opportunity

SBTech Agreement

- CDI recently announced a strategic partnership with SBTech to provide CDI with a Sports Betting / iGaming platform
- Will enable CDI to enter New Jersey and Pennsylvania for Sports Betting / iGaming and Mississippi for sports betting



- Provides CDI with an industry leading technology platform to offer integrated Sports Betting / iGaming products
- Economically efficient infrastructure requiring limited upfront investment
- Leverage expertise as largest legal online horse race wagering business in the U.S.

Initial Markets

- New Jersey targeting first quarter of 2019 to begin accepting legal wagers for Sports Betting /
 iGaming in New Jersey through our recently announced agreement with Golden Nugget Atlantic City
- Pennsylvania will enter the Pennsylvania Sports Betting / iGaming market through our acquisition of Presque Isle Downs & Casino in Erie, PA from Eldorado Resorts, Inc., which is expected to close in the second half of 2018 - Should license acquisition period occur prior to closing Eldorado will apply for licenses subject to reimbursement from CDI
- Mississippi will be offered through our two existing brick-and-mortar casinos

Future Opportunities

 Following the repeal of PASPA, we expect a number of additional states to enact legislation to allow sports betting and will look for opportunities to participate in markets where legalized

Illinois and Florida Opportunities

Illinois

- 336 acres with Metra commuter train stop on property
- Attractive location Arlington Heights is a suburb of Chicago, the commercial hub of the Midwest and 3rd largest metro area in U.S. (population of 2.7 million)
- Very strong casino market
- Legislature has discussed expanded gaming as a solution to their large state budget and pension deficits
- Potential site for casino with slots and table games, if approved by IL legislature



Florida

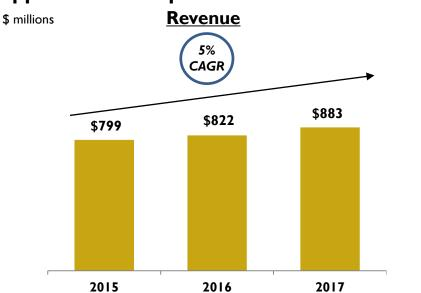
- Calder Race Course 170 acres of land with casino and racetrack in Miami Gardens, Florida; near the Hard Rock Stadium, home of the Miami Dolphins
- Agreement with The Stronach Group to operate and manage Calder's racetrack and live horseracing under Calder's racing permits until December 31, 2020
- In November 2016, we closed the sale of 61 acres of excess real estate at Calder for \$26.5 million or \$434k per acre

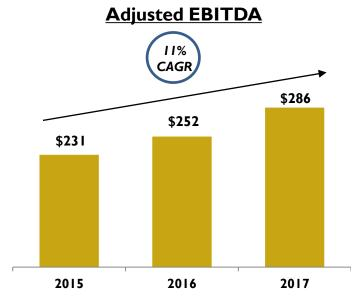
Agenda

- Company Overview and Key Investment Highlights
- Segment Overviews and Growth Strategies
 - Racing / Kentucky Derby
 - TwinSpires
 - Casino
- Additional Growth Opportunities
- Financial Overview

Historical Financial Performance excluding Big Fish

Strong growth driven by organic growth, strategic investment in core assets, and opportunistic acquisitions



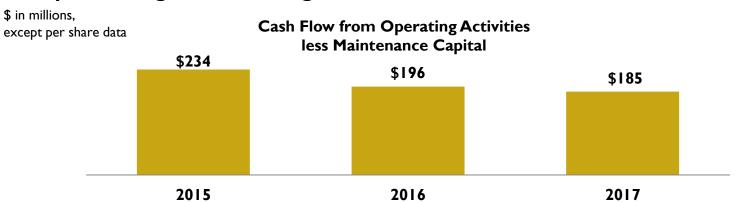


Key Drivers of Growth

- Ongoing strategic investments in the Kentucky Derby
- Investments in Ocean Downs, Saratoga, and Saratoga Colorado casino joint ventures
- Organic investments to grow existing owned gaming properties
- Integrations of small acquisitions including BetAmerica
- Strong core organic growth from TwinSpires

Cash Flow from Operating Activities Less Maintenance Capital

Our operations generate strong cash flow



Other Key Financial Metrics					
	<u>2015</u>	<u>2016</u>	<u>2017</u>		
Operating Cash Flow	\$ 265	\$ 227	\$218		
Maintenance Cap-ex	\$ 31	\$ 31	\$ 33		
Dividends Paid (per share)	\$1.00	\$1.15	\$1.32		
Shares Repurchased	\$138	\$28	\$180		

Key Observations

- Cash Flow from Operating Activities excluding Big Fish grew from 2015 to 2017
 - 2015 reflects \$40 million increase in deferred revenue and \$18 million of one-time tax refunds for Big Fish
 - 2017 includes \$33 million tax receivable related to estimated tax payments
- Paid dividend in January 2018 of \$1.52 per share, 15% increase and seventh consecutive year of dividend increases
- Repurchased 1.9 million shares for aggregate value of \$500 million shares in February 2018

2017 Tax Reform Impact

On December 22, 2017, Tax Cuts and Jobs Act ("Tax Act") signed reducing federal tax rate from 35% to 21%

Impact on 2017 Financial Results

As a result of the Tax Act, we recognized a **\$57.7 million benefit** in 4Q'17 related to the revaluation of our net deferred tax liability position.

Impact 2018 and Beyond

	Historical Effective Tax Rate	New Effective Tax Rate
Federal Tax Rate	35%	21%
State & Local Tax Rate	2.3%	3.3%
Other Non-deductible Expense	0.2%	0.2%
Effective Corporate Tax Rate	37.5%	24.5%

The Company's effective corporate tax rate may vary annually depending upon deductibility of executive compensation and tax windfall (shortfall) from vesting of stock compensation

Other Provisions of the Tax Act

 Potential to immediately expense qualified property (generally non-real property) – phases out 20% per year beginning in 2023

IQ18 Highlights

CDI delivered strong financial results in IQ18

- Net revenue from continuing operations of \$189.3 million, up 13% over prior year
- \$15.8 million of Adjusted Net Income from continuing operations, up \$13.6 million
- \$1.09 million of Adjusted Diluted EPS from continuing operations, up \$0.96 per share
- \$49.2 million of Adjusted EBITDA from continuing operations, up 36% over prior year

Strong performance from our Casino portfolio

- Net revenue of \$98.1 million, up 12% over prior year
- \$44.3 million of Adjusted EBITDA, up 26% over prior year
- All properties grew their market share and Adjusted EBITDA compared to prior year other than Saratoga, which faces competition from the newer and improving Rivers Casino in Schenectady, NY

Our TwinSpires team outpaced the industry handle growth by 14 percentage points

- Net revenue of \$63.2 million, up 22% over prior year
- \$16.5 million of Adjusted EBITDA, up 25% over prior year
- Our BetAmerica acquisition in April 2017 supported this growth

Executed on a number of strategic initiatives in the quarter

- Successfully closed Big Fish sale
- Seamlessly executed \$500 million Dutch Auction tender offer with proceeds from Big Fish sale
- Entered agreement to purchase Presque Isle Downs in Erie, Pa., and Lady Luck Casino in Vicksburg, Miss., from Eldorado Resorts, Inc.

Capital projects progressed on time and on budget

- Finished \$37 million Starting Gate Suites and Phase I of \$32 million Parking Lot Upgrade project in time for Derby Week
- On track to complete construction and open "Derby City Gaming" facility in Louisville in fall of 2018

Maintained significant financial flexibility with net leverage of 2.3x and full revolver availability

Strong Financial Policies & Pristine Balance Sheet

Free cash flow and leverage

- Ideal target is 3.0x 4.0x net leverage ... willing to go slightly higher for a strategic acquisition
- Continue disciplined maintenance capital spending
- Cash from operations used for strategic organic investments, accretive acquisitions, dividends and debt repayment

Balance sheet

- Maintain appropriate levels of operating cash on hand to run our gaming and racing operations
- Maintain significant availability under our secured revolving credit facility
- Protect the history of the Kentucky Derby

M&A and investment criteria

- Strategic organic investments to expand offerings in high growth areas with returns above cost of capital
- Pursue strategic acquisitions that are accretive to Free Cash Flow per share and with returns above cost of capital

Capital distribution philosophy

- Dividends are considered annually by the Board of Directors based on health of the Company
- Opportunistic share repurchases over the medium to longer term dependent upon free cash flow generation, leverage levels, and other investment opportunities to grow the business

General

- Maintain broad and expedient access to the capital markets
- Engage in open and active dialogue with rating agencies and institutional investors

Appendix

2017 Highlights

CDI delivered strong financial results in 2017 and a 56% total shareholder return

- Net revenue of \$882.6 million, up 7% over prior year
- Net income of \$140.5 million, 30% increase over the prior year
 - Adjusted net income of \$94.1 million, 16% increase over the prior year
- Diluted earnings per share ("EPS") of \$8.77, 37% higher than the prior year
 - Adjusted diluted EPS of \$5.88, 21% increase over the prior year
- Adjusted EBITDA of \$366.5 million, 10% higher than the prior year
 - Excluding Big Fish, Adjusted EBITDA of \$286.2 million, 13% higher than the prior year

Iconic Kentucky Derby and Kentucky Derby Week continued to set all-time records Our TwinSpires team outpaced the industry growth by 15 percentage points Strong performance from our casino properties

- All of our wholly owned casino properties produced solid revenue growth
- Equity investments in Miami Valley Gaming and Saratoga along with new equity investment in Ocean Downs provided significant growth in Adjusted EBITDA
- Opened \$25 million new hotel at Oxford, Maine casino

Approved annual cash dividend of \$1.52 per share, 15% increase over prior year and seventh consecutive year of increase

Announced the sale of Big Fish Games for \$990 million

CDI strengthened its financial position

- Net leverage of 2.9X reflecting strength of free cash flow at 12/31/17
- Refinanced all of our outstanding debt creating additional revolver capacity (upsized from \$500 million to \$700 million currently undrawn), and issuing \$400 million of 7-year term loan B at L+200bps and \$500 million of 10-year senior unsecured notes at 4.75%

^{1 2017} net revenue excludes Big Fish. 2017 net income and diluted earnings EPS include Big Fish. 2017 adjusted net income and adjusted EPS exclude Big Fish and unusual items

Adjusted 2017 Net Income and Diluted EPS

Adjusted Net Income and Adjusted Diluted EPS excluding Big Fish and unusuals

	Years Ended December 31,			
		2017		2016
GAAP net income	\$	140.5	\$	108.1
Adjustments, continuing operations:				
Impairment of tangible and other intangible assets		21.7		_
Loss on extinguishment of debt		20.7		
Transaction and other expense		4.7		1.5
Gain on Calder land sale				(23.7)
Bluff contingency benefit		_		(2.3)
Income tax impact on net income adjustments(a)		(17.7)		9.1
Non-recurring non-cash income tax benefit of the Tax Act		(57.7)		
Total adjustments, continuing operations		(28.3)		(15.4)
Big Fish Games net income (b)		(18.1)		(11.4)
Total adjustments		(46.4)		(26.8)
Adjusted net income	\$	94.1	\$	81.3
Adjusted diluted EPS	\$	5.88	\$	4.84
Weighted average shares outstanding - Diluted		16.0		16.8

⁽a) The income tax impact for each adjustment is derived by applying the effective tax rate, including current and deferred income tax expense, based upon the jurisdiction and the nature of the adjustment.

⁽b) Due to the Big Fish Transaction, the Big Fish Games segment is presented as a discontinued operation.

Adjusted IQ 2018 Net Income and Diluted EPS

Adjusted Net Income and Adjusted Diluted EPS excluding Big Fish and unusuals

	Three Months Ended March, 31			
	2018		2017	
GAAP net income	\$	182.0	\$	7.3
Adjustments, continuing operations:				
Transaction expense, net		1.4		_
Pre-opening expense included in other investments		0.6		_
Income tax impact on net income adjustments (a)		(0.3)		_
Total adjustments, continuing operations		1.7		_
Gain on Big Fish Transaction, net of tax(b)		(168.3)		_
Big Fish Games net income ^(b)		0.4		(5.1)
Total adjustments		(166.2)		(5.1)
Adjusted net income	\$	15.8	\$	2.2
Adjusted diluted EPS	\$	1.09	\$	0.13
Weighted average shares outstanding - Diluted		14.5		16.8

⁽a) The income tax impact for each adjustment is derived by applying the effective tax rate, including current and deferred income tax expense, based upon the jurisdiction and the nature of the adjustment.

⁽b) Due to the Big Fish Transaction, the Big Fish Games segment is presented as a discontinued operation.