CHURCHILL DOWNS

Investor Presentation

March 2023

Forward-Looking Statements

Certain statements made in this presentation contain various "forward-looking statements" within the meaning of the "safe harbor" provisions of the Private Securities Litigation Reform Act of 1995. Forward-looking statements are typically identified by the use of terms such as "anticipate," "believe," "could," "estimate," "expect," "intend," "may," "might," "plan," "predict," "project," "seek," "should," "will," and similar words or similar expressions (or negative versions of such words or expressions).

Although we believe that the expectations reflected in such forward-looking statements are reasonable, we can give no assurance that such expectations will prove to be correct. Important factors, among others, that may materially affect actual results or outcomes include the following:

- the occurrence of extraordinary events, such as terrorist attacks, public health threats, civil unrest, and inclement weather, including as a result of climate change;
- the effect of economic conditions on our consumers' confidence and discretionary spending or our access to credit, including the impact of inflation;
- additional or increased taxes and fees:
- the impact of the novel coronavirus (COVID-19) pandemic, including the emergence of variant strains, and related economic matters on our results of operations, financial conditions and prospects;
- lack of confidence in the integrity of our core businesses or any deterioration in our reputation;
- · loss of key or highly skilled personnel, as well as disruptions in the general labor market;
- · the impact of significant competition, and the expectation the competition levels will increase;
- changes in consumer preferences, attendance, wagering, and sponsorships;
- · risks associated with equity investments, strategic alliances and other third-party agreements;
- inability to respond to rapid technological changes in a timely manner;
- concentration and evolution of slot machine and HRM manufacturing or other technology conditions that could impose additional costs;
- · failure to enter into or maintain agreements with industry constituents, including horsemen and other racetracks;
- inability to successfully focus on market access and retail operations for our TwinSpires Sports and Casino business and effectively compete;
- online security risk, including cyber-security breaches, or loss or misuse of our stored information as a result of a breach;
- reliance on our technology services and catastrophic events and system failures disrupting our operations;
- inability to identify and / or complete, or fully realize the benefits of acquisitions, divestitures, development of new venues or the expansion of existing facilities on time, on budget, or as planned;
- difficulty in integrating recent or future acquisitions into our operations; cost overruns and other uncertainties associated with the development of new venues and the expansion of existing facilities;
- · general risks related to real estate ownership and significant expenditures, including risks related to environmental liabilities;
- personal injury litigation related to injuries occurring at our racetracks;
- compliance with the Foreign Corrupt Practices Act or other similar laws and regulations, or applicable anti-money laundering regulations;
- payment-related risks, such as risk associated with fraudulent credit card or debit card use;
- work stoppages and labor problems;
- · risks related to pending or future legal proceedings and other actions;
- highly regulated operations and changes in the regulatory environment could adversely affect our business;
- restrictions in our debt facilities limiting our flexibility to operate our business;
- failure to comply with the financial ratios and other covenants in our debt facilities and other indebtedness;
- increases to interest rates (due to inflation or otherwise), disruption in the credit markets or changes to our credit ratings may adversely affect our business;
- increase in our insurance costs, or inability to obtain similar insurance coverage in the future, and any inability to recover under our insurance policies for damages sustained at our
 properties in the event of inclement weather and casualty events;
- and other factors described under the heading "Risk Factors" in our most recent Annual Report on Form 10-K and other filings we make with the Securities and Exchange Commission.

We do not undertake any obligation to update or revise any forward-looking statements, whether as a result of new information, future events or otherwise, except as required by law.



Table of Contents

- Business Overview and Case for Investing
- Peninsula Pacific Entertainment ("P2E") and Exacta Systems Acquisitions
- Announced Project Capital Investments
- Segment Overviews:
 - Live and Historical Racing
 - TwinSpires
 - Gaming
- Capital Management
- ESG
- Appendix


Business Overview and Case for Investing

Churchill Downs Incorporated ("CDI") Overview

We have a unique and diverse collection of entertainment assets that generate high margins with significant Adjusted EBITDA and Free Cash Flow

Churchill Downs Racetrack ("CDRT")

Hosts the longest continuously held annual sporting event in the U.S., the **Kentucky Derby**



Historical Racing Machines ("HRMs")

Five gaming entertainment venues with ~4,200 HRMs in Kentucky

Acquired six additional HRM properties with ~2,600 HRMs in Virginia with two HRM expansion projects underway as part of the P2E acquisition

Acquired Chasers Poker Room in Salem, New Hampshire with significant HRM and table game expansion opportunity

TwinSpires

One of the largest and most profitable U.S. online wagering platforms for horse racing

Expanding pari-mutuel content and technology services to B2C sports betting platforms



Casino Gaming

Twelve casinos with ~14,000 slot machines and video lottery terminals and 300 table games in ten states

Acquired a New York casino and an Iowa casino as part of the P2E acquisition



Includes Miami Valley Gaming, 50% owned Ohio joint venture, and Midwest Gaming Holdings, LLC, 61% owned joint venture (Rivers Casino Des Plaines)



Case for Investing

The Kentucky Derby

- Iconic and irreplaceable asset
- Consistent high margin growth and significant free cash flow over the long-term
 - Organic growth from unique and evolving guest experiences and expanded offerings
 - Long-term sustainable growth from capital investments in marquee asset
- Growing international engagement through Japan and European Roads to the Derby

Diverse Organic Growth

- Expansion of HRM properties in Kentucky, Virginia, New Hampshire, Louisiana and other states
- One of the most profitable, industry-leading online wagering platforms for horse racing driven by access to best-in-class racing content and linkage to the Kentucky Derby
- Diverse portfolio of wholly-owned regional gaming properties and strategic equity investments

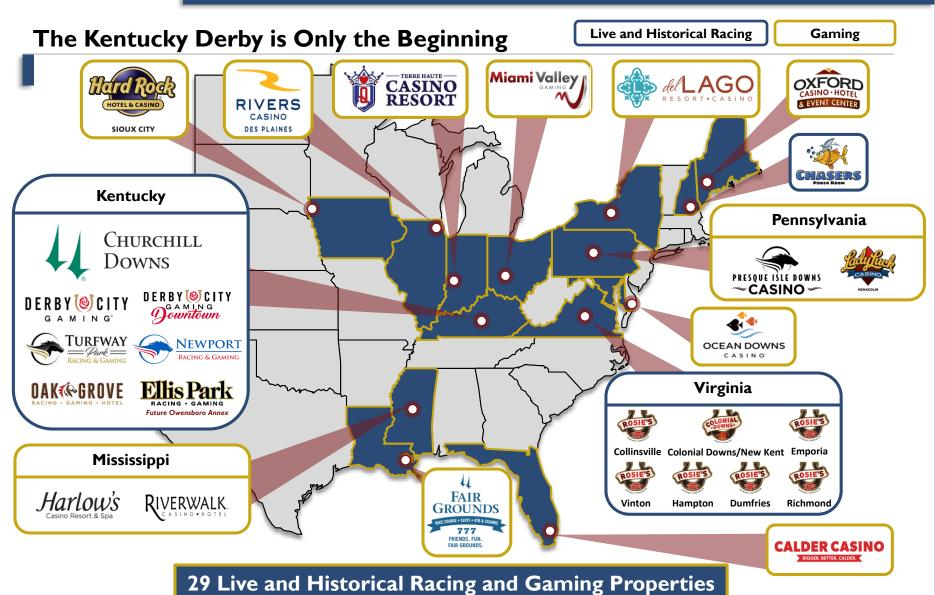
Strong Financial Profile

- Strong free cash flow generation with disciplined maintenance capital spending
- Ability to pursue strategic reinvestment in organic growth, M&A, dividends, and share repurchases to maximize shareholder returns
- Conservative balance sheet with financial flexibility and significant access to capital

With a Proven Management Team and Organizational Depth for Execution

- Proven record of disciplined capital allocation and earnings growth
- Successful track record of integrating new businesses and execution of organic growth projects
- Diverse backgrounds with multi-industry, technology, and international experience

Case for Investing



Peninsula Pacific Entertainment ("P2E") and Exacta Systems Acquisitions

Peninsula Pacific Entertainment Acquisition

Peninsula Pacific Entertainment ("P2E") Acquisition

- Provides substantial scale and expands historical racing geographic diversification
- Immediately accretive to earnings per share and free cash flow

High quality assets

- Colonial Downs Racetrack in New Kent, Virginia
- Six successful and growing Rosie's Gaming Emporium historical horse racing facilities across Virginia with
 ~2,600 HRMs currently in operation
- Includes development rights for two additional properties currently under development and up to 5 licenses for ~2,400 additional HRMs; can deploy up to 5,000 HRMs
- del Lago Resort & Casino in Waterloo, New York
- Hard Rock Hotel and Casino in Sioux City, Iowa

Expands historical racing entertainment venues

Attractive valuation multiple and deal economics

Financing was completed

- Debt funding necessary for transaction was completed in April 2022
- Consolidated pro forma bank covenant leverage was 4.2x at 12/31/22

Acquisition of P2E closed November 1, 2022

P2E Acquisition Valuation

	M ultiple ^l	Investment
Existing Properties		(\$ billions)
 Adjusted for: Corporate Synergies Run rate for recently expanded / opened locations 	10.5×	\$2.75
Future Development		
Dumfries Project		\$0.6 - \$0.8
■ Rosie's Emporia		φυ.υ - φυ.υ
 Additional ~1,250 HRMs at existing locations or up to 4 new 	w locations	
	400	£2.4 £2.4

Valuation, Excluding Tax Benefits	< 9.0x	\$3.4 - \$3.6
Implied Valuation Including Tax Benefits Described Below	~ 7.8x	

Additional Deal Economic Enhancements:

- Reduction of cash paid taxes over next 15 years due to treatment of acquisition as an asset purchase for tax purposes
 - Allows for step up in tax basis of assets to the purchase price and straight line amortization of resulting goodwill over 15 years for tax purposes
- Approximately \$100 million of P2E cash tax savings from the deferral of the gain on the Calder land sale and pending Arlington land sale as a result of structuring portions of this transaction as Internal Revenue Code §1031 transactions
- Acquisition is immediately accretive to free cash flow and earnings per share

Acquisition of Exacta Systems

CDI has entered into a definitive agreement to acquire Exacta Systems, LLC ("Exacta")

- Total consideration of \$250 million in cash
- Transaction will allow CDI the opportunity to realize synergies related to the Company's recent acquisition of Colonial Downs Racetrack and the Rosie's Gaming Emporium HRM facilities in Virginia
- Key components of agreement:
 - Exacta is a provider of technology to support historical horse racing ("HHR") operations
 - Integrated a diverse set of leading HRM gaming manufacturers into its HHR platform, including: AGS, IGT, Light & Wonder, Everi, Konami, and Incredible Technologies
 - Exacta supports HHR operations in Virginia, Kentucky, Wyoming, and New Hampshire
- For tax purposes, the acquisition will be treated as an asset purchase allowing CDI to realize incremental tax benefits, which will provide additional cash flow and will enhance the overall economics of the transaction
- Transaction expected to close in 2023





Summary of Announced Project Capital Investments

	Project	Target Completion	Planned Spend (\$ Millions)
The Kentucky	First Turn Experience	May 2023	\$90
Derby	Paddock Project	May 2024	\$185-\$200
	Derby City Gaming Expansion and Hotel	Late 2022 / 2Q'23	\$80
	Derby City Gaming Downtown	2H'23	\$90
Historical Racing	Rosie's Emporia	3Q'23	\$30
Machines	Dumfries Project	2024	\$400
	Ellis Park and Owensboro Annex	2024	\$75
	New Hampshire HRM Facility	2024	Up to \$150
	Louisiana HRMs in OTBs	2023	\$35
Gaming	Terre Haute Casino Resort	Early 2024	Up to \$290

Project Capital Investments at Churchill Downs Racetrack



First Turn Experience at Churchill Downs Racetrack

Creating a new First Turn Experience for the 149th Kentucky Derby in May 2023

- \$90 million project providing additional permanent stadium seating and new track-level hospitality club replacing current temporary Oaks and Derby seating at the first turn:
 - 5,100 covered stadium seats (+1,700 additional seats)
 - Up to 2,000 guests will enjoy a new 50,000 square-foot climate-controlled hospitality venue with reserved dining room tables, a trackside viewing terrace, and two new seating concourses to allow for better guest circulation and amenities (+2,000 additional seats)
 - New hospitality venue will provide opportunities for special events outside of the race meets
- Construction is ongoing and scheduled for completion by May 2023



		Net
Type of Seating	Seats	<u>Change</u>
Covered Stadium	5,100	+1,700
Indoor	2,000	+2,000
Total Seats	7,100	+3,700

Paddock Project at Churchill Downs Racetrack

Enhancing the Paddock experience for nearly every guest for the 150th Kentucky Derby in May 2024

- \$185 \$200 million with a payback period of < 8 years
- 3,600 new premium reserved seats and 3,250 new standing room only premium tickets
 - Will remove ~2,200 existing seats resulting in a net addition of ~1,400 new premium reserved seats
- Upgrading over 3,700 existing premium reserved seats
- Vision for redesign will improve the flow of guests throughout the Paddock
 - Larger paddock walking ring for viewing the horses prior to the races
 - New Paddock Club in the area on the first floor under the Twin Spires that will provide views of the paddock and views of the tunnel that the horses walk through
 - New hospitality and other amenities for guests in certain areas of the 3rd floor clubhouse seats
 - New terraces including a new Turf Club balcony overlooking the Paddock





Derby City Gaming Expansion

Expanding the Derby City gaming floor and building a new hotel

- \$80 million investment that will add 135,000 square feet of new space to the facility
- 41,000 square-foot gaming floor expansion with capacity for 450 HRMs
 - Opened first phase of expansion in late 2022
 - VIP gaming space, new sports bar, and new stage
 - Upscale restaurant and bar
- Five-story, 123-room hotel expected to be completed by 2Q'23







Derby City Gaming Downtown

Creating a Derby City Gaming annex in Downtown Louisville

- \$90 million, 43,000 square-foot entertainment venue
- Annex of Churchill Downs Racetrack
- Located in the heart of Downtown Louisville, diagonal from the Kentucky International Convention Center
- Redesigning the interior and exterior of the building with Kentucky Derby theme
- Entertainment amenities include:
 - 500 HRMs initially
 - Fresh-air gaming area
 - 208 onsite parking spaces
 - Three unique bar concepts: a main-level sports bar with stage for live music and entertainment, a premium bourbon library, and an elegant wine and charcuterie lounge
- Construction underway with anticipated completion by 2H'23





Virginia Development Rights

Dumfries Project

- CDI is constructing a large gaming resort and hotel, the Dumfries Project, with up to 1,150 HRMs in Northern Virginia and potential for expansion up to 1,800 HRMs after initial build out
 - \$400 million investment
 - Gaming facility and 102-room hotel
 - ~30 miles to Washington DC
 - Expected to open in 2024


Rosie's Emporia

- CDI is also developing Rosie's Gaming Emporium in Emporia with 150 HRMs
 - \$30 million investment
 - 7th historical racing entertainment venue under Colonial Downs license
 - ~80 miles to Norfolk, Virginia
 - Expected to open in 3Q'23

Future Expansion

- Colonial Downs will race 27 days in 2023 (I race day per 100 HRM machines)
 - The number of race days will increase as the number of HRMs deployed in Virginia increases

Virginia HRMs			
Existing HRMs: ~2,600			
Future HRMs:			
Dumfries Project		1,000 ¹	
	Rosie's Emporia	150	
	Additional HRMs ²	~1,250	
Total HRMs: 5,000			



¹ Represents incremental machines to the existing Dumfries location which currently has 150 HRMs

² Represents incremental machines that can be placed at existing locations or at new locations



Ellis Park Racing & Gaming Acquisition

Acquired Ellis Park Racing and Gaming in Henderson, Kentucky with plans to construct a new HRM facility in Owensboro, Kentucky

- Up to \$154 million investment in acquisition and expansion of racing and gaming facilities
 - \$79 million purchase price
 - Transaction closed September 26, 2022
 - ~\$75 million investment in Ellis Park and Owensboro HRM facility
 - Owensboro HRM facility expected to open in 2024
- Henderson, Kentucky is approximately 10 minutes from downtown Evansville, Indiana
- Ellis Park traditionally runs a ~25-day Thoroughbred race meet from early July to late August and has ~300 HRMs in its grandstand facility
- CDI will begin construction of a new HRM entertainment venue in Owensboro Town Square Mall with the following amenities:
 - ~600 HRMs
 - A simulcast wagering area
 - Multiple food and beverage offerings

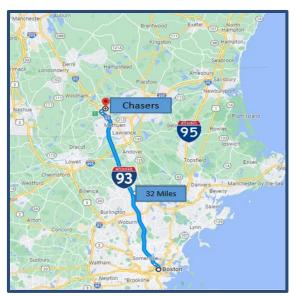




New Hampshire Charitable Gaming Facility

Acquisition and build-out of new HRM venue

- Up to \$150 million investment in acquisition and buildout of a new venue
- Located in Salem, New Hampshire approximately 30 minutes from downtown Boston
- CDI plans to begin construction on new HRM venue with up to 800 gaming positions including HRMs and table games with potential to add more units
- Chasers is the leading New Hampshire Charitable Gaming Operator
 - Led all New Hampshire charitable gaming operators in both gaming revenue and local charitable contributions since opening in 2017
 - Under New Hampshire law, a portion of revenue from charitable gaming operations is allocated to nonprofit organizations licensed in the state
- Expected to open in 2024





Terre Haute Casino Resort

Building the new Terre Haute Casino Resort

- Awarded Vigo County, Indiana casino license in January 2022
- Up to \$290 million investment
- 50-acre parcel of land off I-70 at the State Road 46 exit on the far-east side of Terre Haute
- Entertainment amenities include:
 - Up to 1,000 slot machines
 - 34 table games
 - High-limit gaming lounge
 - 122-room luxury hotel
 - Signature sports bar with TwinSpires retail sports betting offering
 - Several food and beverage offerings
- Expected to open in early 2024







Illinois and Florida Land Sales

Florida

- On November 22, 2021, we announced an agreement with Link Logistics to purchase 115.7 acres of our land near Calder Casino for \$291 million and closed the sale of the land on June 17, 2022
- CDI used certain proceeds of the sale to purchase property as part of the P2E acquisition and invested in other replacement properties that qualify as Internal Revenue Code §1031 transactions to defer federal income tax on the \$274.6 million gain on the sale of Calder land
- CDI retains ownership of ~55 acres of the current 170-acre parcel of land on which Calder Casino sits
 - CDI may sell or develop 17 acres of land along NW 27th Ave. in the Miami Gardens area in the future

Illinois

- On September 29, 2021, we announced an agreement with the Chicago Bears to purchase our 326-acre property in Arlington Heights, IL for \$197.2 million and closed the sale of the land on February 15, 2023
- Pursuant to an Internal Revenue Code §1031 transaction, CDI applied the proceeds of the sale to the purchase of, and improvements to, real property previously acquired in connection with the P2E acquisition that closed in 2022

Combined \$488 million in proceeds from land sales

Live and Historical Racing Segment

Live and Historical Racing Segment

Kentucky Live and Historical Racing Overview

4 Racetracks in Kentucky with 5 Annexes

Live Racing	Historical Racing Facilities	
Churchill Downs	Derby City Gaming	
Racetrack Home of the Kentucky Derby	Derby City Gaming Downtown ¹	
Trustivery Beats	Turfway Park Racing & Gaming ²	
Turfway Park	Newport Racing, Gaming & Hotel	
Oak Grove	Oak Grove Racing, Gaming & Hotel	
Oak Grove	Future Annex ³	
Ellis Park	Ellis Park Racing & Gaming	
EIIIS Park	Owensboro Annex ⁴	

Key Metrics				
\$ in millions	2019 ¹	2021	2022	
Revenue	\$292	\$43 I	\$646	
v. 2019 ¹	-	+48%	+121%	
Adjusted EBITDA	\$136	\$175	\$288	
v. 2019 ¹	-	+29%	+112%	

¹ 2019 is used as a comparison to exclude impacts from COVID-19

Four racetracks in Kentucky with ~4,200 HRMs currently and approval for up to 9,000 HRMs

Properties in red italics are not yet open.

Derby City Gaming Downtown is expected to open in 2H'23

² The Turfway Park HRM facility opened on September 1, 2022


³ Oak Grove has the right to open an annex in the future within 60 miles of the Oak Grove Racing, Gaming & Hotel property subject to other restrictions

⁴ Future HRM entertainment venue to be constructed in Owensboro Town Square Mall

The Kentucky Derby Overview

The Kentucky Derby utilizes the magic and mystique of Churchill Downs to create unique experiences for our guests

Historic Americana



Sophisticated Luxury



Contagious Excitement



Living Traditions



The Kentucky Derby

The Kentucky Derby - By The Numbers

Broad ranging in-person appeal and significant broadcast interest creates long-term support for iconic entertainment event

Appeals to all ages

Age Range of

Derby Attendees

42% 18 to 34

26% 35 to 49

26% 50 to 64

6% > 65

Appeals to all income levels

Average annual income of ticket buyer

42% <\$100K

40% \$100K - \$250K

18% over \$250K

\$1.2 million Average Net Worth

NBC's Most Watched Program Since Super Bowl LVI

- 19 million peak viewership largest audience since 2017
- 16 million average viewership 8% increase over 2021
- 52% female / 48% male viewership demographics
- Leadup coverage included: Today Show, Tonight Show with Jimmy Fallon, Kelly Clarkson Show, Top Chef, American Song Contest, E!: Daily Pop, Universal Pictures: Jurassic World

Comparable Viewership	2022 Date	Network	Avg. Viewers ¹
148 th Kentucky Derby	May 7 th	NBC	16.0
Masters Final Round	Apr I0 th	CBS	10.2
Daytona 500	Feb 20 th	ABC/ESPN	8.9
Indy 500	May 30 th	NBC	4.8
Formula One Miami Grand Prix	May 8 th	ABC/ESPN	2.6

¹ Viewership in millions









The Month Long Celebration Leading Up to the Kentucky Derby

Through various non-affiliated organizations, spring in Louisville kicks off with a month of events celebrating the Kentucky Derby

Thunder Over Louisville

The largest annual fireworks display in North America



Kentucky Derby Festival Marathon

A Boston Marathon qualifying race which runs through Churchill Downs





Great Balloon Race

A beloved family tradition where color fills the Louisville sky to signal that Derby is near



KMAC Museum

Live show featuring global emerging and established artists and designers

Economic Impact to Louisville ... over \$400 million¹

The Lead Up to the Kentucky Derby

Unique Derby Week Experiences

Experiences at the Track:

- Tours of the Paddock area
- Backstretch Tour at Dawn at Churchill Downs





Derby Week Nightlife:

Locals and visiting tourists rub elbows with celebrities, influencers, athletes, and captains of industry at charity galas, culinary events, and VIP poker fundraisers while enjoying performances by top musicians, artists, and entertainers



3rd Party Experiences:

- Private Horse Farm Tours
- Bourbon Distillery Tours
- Mint Julep Sunset Social



Derby Week

Saturday: Opening Night

The annual kickoff to Derby week features night racing, fashion, and entertainment



Wednesday: Champions Day

Celebrate champions in the Thoroughbred industry and support equitable opportunities in racing



Thursday: Thurby

Guests enjoy racing, bourbon, and live music



Friday: Kentucky Oaks

America's premier race for 3-year old fillies that raises funding, awareness, and equitable access for women's health resources



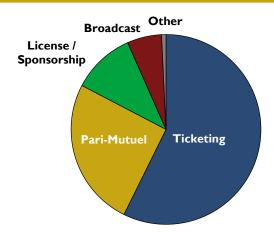
Saturday: Kentucky Derby

The most prestigious event in racing crowns a new Triple Crown hopeful each year



A Premier International Sporting & Entertainment Event

Derby Week Revenue



Premium seats (~60,000) are largest contributor to revenue

- Over a third of reserved seats are under noncancellable contracts with staggered 3-7 year expirations through personal seat licenses, suite contracts, and other agreements
- Remaining reserved seats are sold in advance of the event
- Demand for premium tickets continues to exceed supply

Kentucky Derby Growth Strategy

Leverage unique experiences and make strategic capital investments

- Enhance guest experience to enable pricing differentiation for ~60,000 reserved seats
- Expand Derby Week offerings and attractions
- Execute capital investments to enable segmentation of guests who do not have a reserved seat

Attract additional sponsorships

Expand European Road to Derby and Japan Road to Derby

Sponsorship Strategy

- Building relationships with sponsors targeting luxury, lifestyle and technology categories for both onsite experiences and Derby parties around the globe
- Official partners include Woodford Reserve, Longines, Ford, FanDuel, and BMW
- Majority of sponsorship revenue dollars are multi-year deals that include Kentucky Derby, Kentucky Oaks, and Churchill Downs assets
- Recently announced an agreement with Woodford Reserve to be the presenting sponsor of the Kentucky Derby through 2027













WILLIAMS SONOMA



The Kentucky Derby

Investing Capital in Unique Experiences

		Enhance Guest Experience	Enable Price Differentiation	Capital Investments to Enable Segmentation
2021	Conversion to all-inclusive experience for all reserved seating	\checkmark	✓	✓
2022	Homestretch Club – 3,250 premium all-inclusive reserved seats replaced 5,200 limited amenity seats	✓	✓	✓
2023	First Turn Experience	✓	✓	✓
2024	Paddock Project	✓	✓	✓

Enhances Long-Term Shareholder Value

The Kentucky Derby

International Growth Strategy

Three unique Roads to the Derby for a horse to qualify in one of 20 coveted Derby starting positions

United States

Horses compete for a
Derby starting position
through 37 races from
September through April

Japan

Horses compete for one Derby starting position through four Japanese races starting in November

European

Horses compete for one Derby starting position through seven European races from September to March



Growth Potential

- New customers for the Derby
- Additional wagering
- Provides extended marketing opportunity for sponsors



Historical Racing Machine Overview

A historical horse racing machine is a gaming device that uses the results of previously run horse races to approximate the gaming experience of Class II and Class III machines

■ Top game titles / themes are from Aristocrat, Light and Wonder, International Game Technology, Konami Gaming, Ainsworth Game Technology, AGS, and Everi

Unique early stage growth model

- CDI's HRM business is still in relatively early days, with recently opened properties like Oak Grove, Turfway Park, and Newport, Kentucky ramping up and new properties yet to open, like Derby City Gaming Downtown, Owensboro Annex for Ellis Park, and the Dumfries and Emporia Projects
- Consumer education on HRMs is still developing in all of our markets
- Opportunity remains for innovation in HRM products that can be offered to consumers
- CDI has the opportunity to expand into other states



Historical Racing Machine Overview

- In Virginia, Colonial Downs is the only entity eligible to operate HRMs in the state and is permitted to operate HRMs at up to 10 "satellite facilities" with a statewide limit of 5,000 HRMs
 - Six P2E facilities currently with ~2,600 HRMs
 - Purse contributions from HRM facilities support horse racing at Colonial Downs and the agricultural industry in Virginia

In New Hampshire, each of the existing 15 charitable gaming operators is allowed to offer HRMs at its facility and may relocate its facility within its current city of operation

- New Hampshire is the first state to allow the combination of HRMs and table games at facilities
- A portion of gross gaming revenue is donated to local charities

In Louisiana, each racing license operator is allowed to offer up to 50 HRMs at each of its OTBs

- CDI expects to add ~600 HRMs at 14 of its Fair Grounds OTBs¹
- Purse contributions from HRM revenue support horse racing at Fair Grounds and the horse racing industry in Louisiana

Future expansion opportunities exist in other states

¹ Results of HRMs at Fair Grounds OTBs are reported in the Gaming segment

Historical Racing Machine Overview - Kentucky

- Nine racing licenses have been awarded by the Kentucky Horse Racing Commission ("KHRC") and are each allowed to have a main facility and one "annex" facility within a 60 mile radius of the licensed racetrack
 - CDI holds four racing licenses Churchill Downs Racetrack, Oak Grove, Turfway Park, and Ellis Park
 - Churchill Downs Racetrack is permitted to have Derby City Gaming¹ and Derby City Gaming Downtown as an annex
 - Turfway Park has Newport Racing and Gaming as an annex
 - CDI has announced an annex for Ellis Park in Owensboro, Kentucky
 - CDI has the option to pursue an additional annex under the Oak Grove license in Kentucky
 - Purse contributions from the HRM facilities attract more and better-quality horses resulting in betterquality racing content which strengthens the foundation of the entire horse industry in Kentucky and benefits TwinSpires

Keeping Kentucky Strong



RACING & GAMING







DERBY CITY DERBY

¹ Derby City Gaming operates at Churchill Downs Racetrack's ancillary training facility in Louisville, Kentucky

Churchill Downs Racetrack and Derby City Gaming

	DERBY © CITY GAMING	DERBY © CITY	Churchill Downs
Opened	Sep. 2018	2H'23 ¹	
Total investment (\$ millions)	\$78 ²	\$90³	
Property size (sq-ft)	~85,000	~43,000	Future Organic
Proximity to major market	8 mi. to Downtown Louisville	In Downtown Louisville	Growth Opportunity
Win/Unit/Day ⁴	\$471		
Actual HRMs⁵	1,170	500¹	
HRM capacity approval to date		3,000	

¹ Expect to open Derby City Gaming Downtown in 2H'23 with 500 HRMs

Derby City Gaming

- Operates at Churchill Downs Racetrack's ancillary training facility in Louisville, Kentucky
 - Décor pays homage to our deep history in horse racing
 - Center bar with large format televisions, two food venues,
 and outdoor gaming patio on the north side of the facility
 - \$13 million south side gaming patio opened with a net addition of 225 HRMs in September 2020
- Expanded gaming floor (late 2022 opening) and building a new hotel (2Q'23 completion)
- Supports purse funding for Churchill Downs Racetrack meets

Derby City Gaming Downtown

- Opening a new \$90 million HRM entertainment venue in Downtown Louisville in 2H'23
- Will support purse funding for Churchill Downs Racetrack meets





² Reflects total approved project investment for completed projects

³ Reflects total approved project investment for approved project

⁴ Based on average of 1,100 operational HRMs for twelve months ended January 2023, 1,285 operational HRMs at 1/31/23

⁵ As of 12/31/22

Oak Grove Racing, Gaming & Hotel

	OAK GROVE	Annex	
Opened	Sep. 2020		
Total investment (\$ millions)	\$200¹	Future	
Property size (sq-ft)	~275,000	Organic	
Proximity to major market	~55 mi. to Nashville	Growth Opportunity	
Win/Unit/Day ²	\$282		
Actual HRMs ³	1,360		
HRM capacity approval to date	1,500		

¹ Reflects total approved project investment for completed project

Located off of Hwy 24 on the KY / TN border

- ~55 miles from Nashville, Tennessee (MSA pop. ~1.3 million)
- Across the street from Fort Campbell, the second largest military base in the U.S. (MSA pop. ~200,000)
- ~II miles from Clarksville, Tennessee (MSA pop. ~I50,000)

Facility includes:

- Harness racetrack opened Oct. 2019
- HRM facility opened Sept. 2020
- 128-room hotel with event center and dining areas opened Oct.
 2020
- 3,000 person capacity amphitheater, RV park, and equestrian center opened late spring 2021





² Based on average of 1,343 operational HRMs for twelve months ended January 2023

³ As of 12/31/22

Turfway Park Racing & Gaming and Newport Racing & Gaming

	TURFWAY Facing & Gaming	NEWPORT RACING & GAMING	
Opened	Sept. 2022	Oct. 2020	
Total investment (\$ millions)	Up to \$200 ¹	\$37 ²	
Property size (sq-ft)	~85,000	~17,000	
Proximity to major market	~10 mi. to Cincinnati	~3 mi. to Cincinnati	
Win/Unit/Day	\$143 ³	\$190 ⁴	
Actual HRMs	850 ⁵	500 ⁶	
HRM capacity approval to date	2,500		

¹ Reflects total approved project investment for completed project and inclusive of \$46 million purchase price

⁶ As of 12/31/22

Turfway Park Racing & Gaming Renovation

- Up to \$148 million¹ investment in a state-of-the-art HRM facility
- Opened September 1, 2022
- Supports purse funding for Turfway Park race meets

Newport Racing & Gaming

- Located in Newport, Kentucky
- \$37 million total investment including \$6 million expansion in November 2021
- Supports purse funding for Turfway Park race meets





¹ Total investment of \$200 million, inclusive of \$46 million purchase price and \$6 million Tapeta track

² Reflects total approved project investment for completed project

³ Turfway opened September I, 2022; Win/Unit/Day reflects the average of 816 operational HRMs for September through January 2023

⁴ Based on average of 454 operational HRMs for twelve months ended January 2023 for Newport

⁵ Opened Turfway Park Racing & Gaming with 850 HRMs and the ability to expand to up to 1,200 HRMs

Ellis Park Racing & Gaming and Owensboro HRM Facility

	Ellis Park	Owensboro	
Opened	1922		
Total investment (\$ millions)	\$154 ¹	_	
Property size (sq-ft)	~100,000	Future Entertainment	
Proximity to major market	~5 mi. to Evansville, Indiana	Venue in Owensboro, Kentucky	
Win/Unit/Day ²	\$159		
Actual HRMs ³	320		
HRM capacity approval to date	2,000		

Reflects total approved project investment for announced Ellis Park and Owensboro projects and inclusive of \$79 million purchase price

Ellis Park located off of Interstate 69 on the KY / IN border

- ~5 miles from Evansville, Indiana (MSA pop. ~315,000)
- ~30 miles from Owensboro, Kentucky (MSA pop. ~125,000)
- Owensboro, Kentucky is the 4th largest city in Kentucky

Future Owensboro HRM Facility will include:

- ~600 HRMs
- A simulcast wagering area
- Multiple food and beverage offerings
- Will support purse funding for Ellis Park race meets



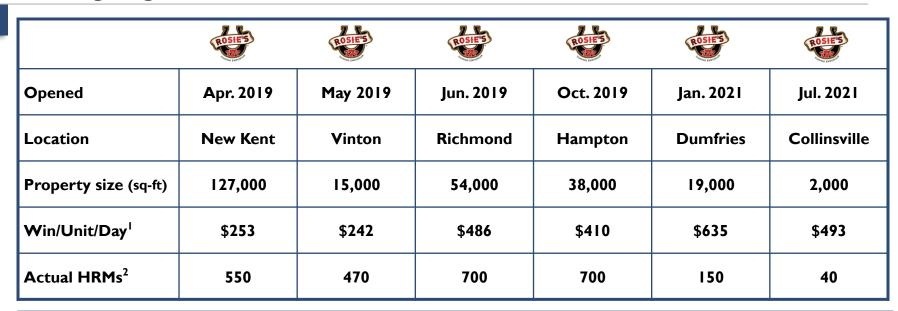


² Based on average of 313 operational HRMs for twelve months ended January 2023

³ As of 12/31/22

Historical Racing Machines

Existing Virginia Assets



Colonial Downs Racetrack

- Located in New Kent, Virginia
- Colonial Downs will race 27 days per year
 (I race day per 100 HRM machines) in 2023
- The number of race days will increase as the number of HRMs deployed in Virginia increases







¹ Based on average number of operational HRMs at each facility for the twelve months ended January 2023

² As of 12/31/22

TwinSpires Segment

TwinSpires Growth Strategy

Grow core TwinSpires horse racing customers

- Leverage linkage to Kentucky Derby to efficiently acquire customers
- Utilize in-house development team to continue to enhance superior technology platform
- Utilize analytics on customer behavior to drive efficient customer acquisition, retention, and activation

Expand pari-mutuel content and technology services to B2C sports betting platforms

Seamless delivery of casual betting pari-mutuel platform with single wallet integration

Provide technology interfaces and ancillary services necessary to accept and settle pari-mutuel wagers via

United Tote

 Provide services necessary to acquire pari-mutuel racing content

- Potential for sports wagering sponsorships of the Kentucky Derby
- Will generate incremental content fees for CDI racetracks

Regarding sports betting, CDI will ...

- Maintain its retail sportsbooks
- Exit B2C online sports betting and casino business
- Monetize online sports betting market access rights

Key Metrics				
\$ in millions	2019 ¹	2021 ²	2022 ²	
Revenue	\$297	\$458	\$442	
v. 2019 ¹	-	+54%	+49%	
Adjusted EBITDA	\$69	\$83	\$114	
v. 2019 ¹	-	+20%	+65%	

¹ 2019 is used as a comparison to exclude impacts from COVID-19

TwinSpires is the premier pari-mutuel content and online technology provider

² TwinSpires Segment periods 2022 and 2021 include results from United Tote; 2019 excludes results from United Tote

TwinSpires Horse Racing

TwinSpires Horse Racing business is a well-proven, profitable, and growing platform built on pari-mutuel wagering economics

Strategic Advantages

Linkage to the Kentucky Derby

- Inexpensively acquire new customers each year with an affinity for horse racing
- Access to premier content because of ownership of the Kentucky Derby

Customer relationships

- Highly engaged and growing database
- Differentiate VIP relationships to build loyalty and retention
- Unique ability to create once in a lifetime experiences at the Kentucky Derby

Technology platform and analytics

- Own technology platform with in-house development team
- Utilize analytics on customer behavior to drive efficient customer acquisition, retention, and activation

Management team

Significant online wagering and technology experience

Key Metrics				
\$ in millions	2019 ¹	2021	2022	
Revenue	\$291	\$423	\$413	
v. 2019 ¹	-	+45%	+42%	
Adjusted EBITDA	\$78	\$124	\$115	
v. 2019 ¹	-	+59%	+47%	
Margin	27%	29%	28%	
v. 2019 ¹	-	+2 pts	+1 pt	

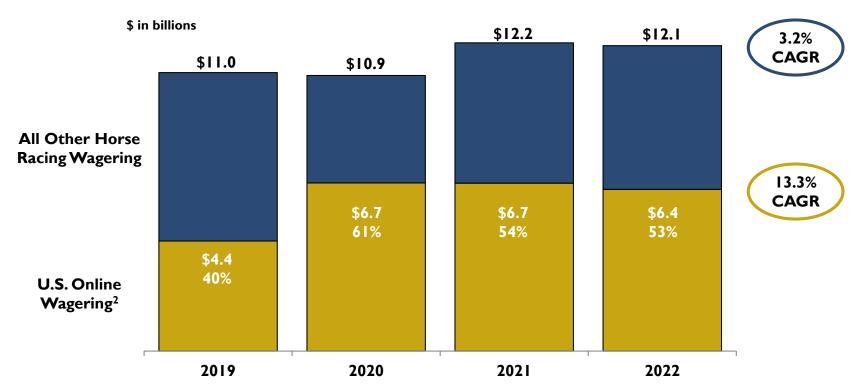
¹ 2019 is used as a comparison to exclude impacts from COVID-19

² TwinSpires Horse Racing periods 2022 and 2021 include results from United Tote; 2019 excludes results from United Tote

Horse Racing Industry Handle and Online Wagering

Online wagering on horse racing has grown significantly since 2019

U.S.Thoroughbred Horse Racing Handle¹

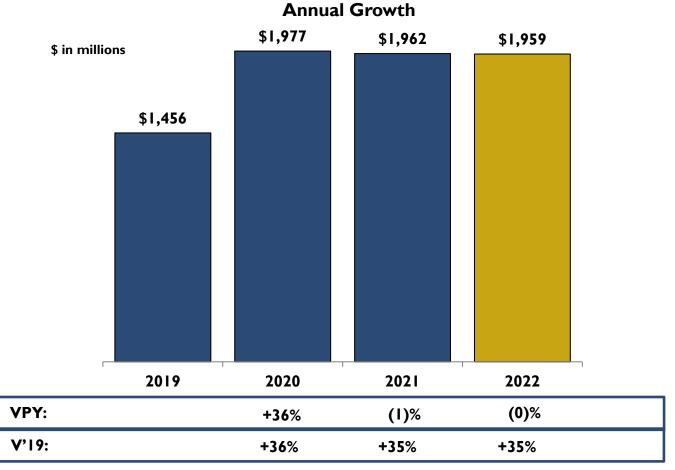


 $^{^{\}rm I}$ Represents wagering on U.S. Thoroughbred Horse Racing as reported by Equibase

 $^{^{2}\,\}mbox{U.S.}$ Online Wagering as reported by the Oregon Racing Commission

TwinSpires Handle Growth

TwinSpires Horse Racing handle has also grown significantly since 2019



¹ TwinSpires handle excludes Velocity

TwinSpires Horse Racing

TwinSpires Horse Racing Content

TwinSpires Horse Racing offers betting on ~165,000 races at 360 racetracks 365 days a year

Road to the Derby

















Triple Crown









Breeder's Cup
Challenge
Series
& World
Championships



The Fourstardave Jockey Club Gold Cup









The Resorts World Casino Sword Dancer The Ballerina



The Bourbon Stakes Claiborne Breeders' Futurity Juddmonte Spinster Stakes

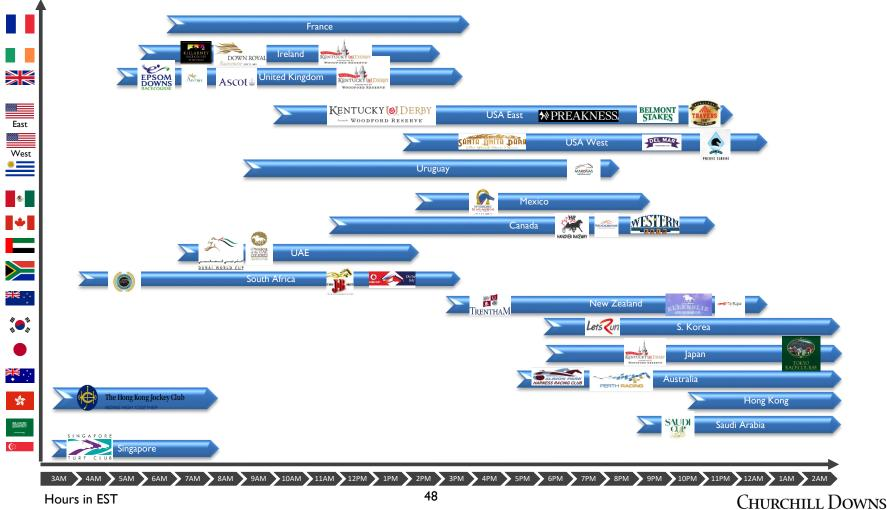




TwinSpires Horse Racing

TwinSpires Horse Racing Content

TwinSpires typically offers wagering 24/7 on racetracks from 16 countries



TwinSpires Growth Strategy - United Tote Joint Venture

- CDI announced the sale of 49% of United Tote Company to New York Racing Association, Inc. ("NYRA") in 3Q'22
 - CDI and NYRA to work together to provide comprehensive industry-leading pari-mutuel solutions that will expedite the seamless expansion of wagering on horse racing on B2C sports wagering platforms
 - United Tote is a leading supplier of totalisator systems, services and equipment and also provides technology services to process wagers and payouts for leading racing operators
 - NYRA is a not-for-profit corporation that operates the three largest Thoroughbred horse racing tracks in the state of New York
 - NYRA will make their content available for our B2B horse racing and sports wagering strategy
 - NYRA will transition its pari-mutuel wagering processing to United Tote in 2023
 - Transaction expected to close in the first half of 2023









TwinSpires Growth Strategy - FanDuel Agreement

CDI entered into a multi-year agreement with FanDuel in 3Q'22

- Agreement began in January 2023
- FanDuel strategy is to create a fully integrated and seamless wagering experience with a single wallet for their customers who want to bet on sports and on horse racing with FanDuel TV driving ongoing engagement
- Key components of agreement:
 - Non-exclusive Kentucky Derby sponsorship rights for sports wagering
 - Content fees for wagers that FanDuel accepts on CDI's owned or controlled horse racing content, including the Kentucky Derby
 - Exclusive TV rights to racing content at all CDI
 Thoroughbred racetracks excluding specified content such as Kentucky Derby Week once CDI's existing non-Derby media rights deal expires in 2023
 - Utilization of CDI's United Tote business to facilitate pari-mutuel wagering on its platforms in the United States including FanDuel Sportsbook and TVG





TwinSpires Growth Strategy - DraftKings Agreement

CDI entered into a multi-year agreement with DraftKings in 4Q'22 to develop and launch DK HORSE

- DraftKings will launch DK HORSE in the coming months which will allow DraftKings' eligible customers to bet on horse racing using a standalone branded app
- Key components of agreement:
 - TwinSpires will provide advanced deposit wagering ("ADW") technology to DraftKings for a full end-toend white label ADW solution
 - Initial launch of DK HORSE will require customers to sign up and deposit funds separate from their existing one account, one wallet tethered to the DraftKings Sportsbook, Casino and daily fantasy sports apps; Plans to integrate DK HORSE into the DraftKings product suite will be announced at a later date
 - DK HORSE scheduled to launch ahead of the 149th running of the Kentucky Derby in May 2023
 - CDI will provide DraftKings pari-mutuel wagering rights to horse racing content owned or controlled by CDI, including the Kentucky Oaks and Kentucky Derby
 - CDI will also secure, on behalf of DraftKings, additional horse racing content for use on DK HORSE





TwinSpires Sports and Casino Strategy

CDI will maintain its retail sportsbooks, exit B2C online sports betting and casino business, and monetize online market access rights

Jurisdiction	CDI Property
Mississippi	Harlow's and Riverwalk Casinos ¹
Pennsylvania	Presque Isle Downs & Casino in Erie, PA ²
Indiana	Terre Haute Casino Resort ³
Louisiana	Fair Grounds Slots/VSI and Race Course ²
Maryland	The Casino at Ocean Downs ²
Illinois	Rivers Des Plaines Joint Venture ⁴
Ohio	Miami Valley Gaming ²
Maine	Oxford Casino and Hotel ⁵
New York	del Lago Resort & Casino ^I
Iowa	Hard Rock Hotel and Casino Sioux City ¹

Nominal loss in 2022 and expected to be positive in 2023 and beyond



¹ Retail sports wagering only

² Retail and online sports wagering

³ Terre Haute Casino Resort is under development and will include a TwinSpires retail sportsbook with two additional online skins

⁴ Rivers Des Plaines operates sports betting under the brand BetRivers and is recorded in the Gaming segment

⁵ State sports betting not yet live

Gaming Segment

Regional Gaming Properties

Diverse portfolio of gaming properties

Strategic Advantages

Local approach

- Unique brands and marketing strategies
- Menus and offerings reflect local tastes
- Promotions catered to local customer base
- Loyal player base

Business intelligence analytics

 Utilize analytics on customer behavior to optimize customer trips and casino / food and beverage offerings

Leverage corporate gaming expertise

- Return on invested capital focused
- Gaming floor layout and game mix optimization focus
- Centralized slot purchasing to leverage size
- Centralized marketing resources facilitate shared best practices

Regional property gaming leaders

- Significant overall gaming experience
- Stable executive leadership maintains local market focus

Key Metrics				
\$ in millions	2019 ¹	2021 ²	2022 ²	
Revenue ³	\$690	\$698	\$762	
v. 2019 ¹	-	+1%	+10%	
Adjusted EBITDA⁴	\$278	\$412	\$422	
v. 2019 ¹	-	+48%	+52%	

¹2019 is used as a comparison to exclude impacts from COVID-19

² Gaming Segment periods 2021 and 2022 exclude results from retail sportsbooks

³ Revenue does not include revenue from our equity investments

⁴ Adjusted EBITDA includes our portion of EBITDA from our equity investments

Wholly-Owned Gaming Properties

Nine wholly-owned regional gaming properties and one management contract

State	Property	Acres	Slots ^I & Video Poker / VLTs ^I	Tables ¹	Racetrack	Hotel Rooms	Retail Sportsbook
FL	Calder Casino	54 ²	1,090	6	-	-	-
IA	Hard Rock Hotel & Casino Sioux City	15	660	20	-	54	✓
LA	Fair Grounds Slots and VSI ³	145	1,6204	-	\checkmark	-	✓
ME	Oxford Casino and Hotel ⁵	97	960	28	-	100	✓
MD	The Casino at Ocean Downs	167	850	18	✓	-	✓
MS	Harlow's Casino Resort & Spa	856	670	18	-	105	✓
MS	Riverwalk Casino Hotel	22	600	11	-	80	✓
NY	del Lago Resort & Casino	83	1,670	76	-	205	✓
PA	Presque Isle Casino	270	1,550	35	✓	-	✓
PA	Lady Luck Nemacolin ⁷	-	600	26	-	-	-

¹ Units as of 12/31/22



²CDI sold 115.7 acres of Calder land on June 17, 2022

³ Fair Grounds operates 15 OTBs across southeast Louisiana

⁴ Excludes 341 HRM units

⁵ Oxford retail sportsbook is approved but pending final regulations

⁶ Leased land

⁷ Management agreement to operate casino until June 30, 2023

Gaming Properties

Equity Investments

Rivers Casino Des Plaines (61% Ownership)

Property

- Premier location on 21 acres in Des Plaines, IL (~17 mi. from Chicago)
- ~2,000 positions^{1,2} (1,516 slot machines and 120 table games)
- Eight food and beverage outlets plus a VIP lounge
- Retail and online BetRivers sportsbook

Completed \$90MM investment³ in 78,000 sq-ft expansion in 2022

- First phase of expansion added ~725 gaming positions and new restaurant in January 2022
- Second phase of expansion added poker room, new casino bar, and expanded gaming floor in April 2022
- 10,000 sq-ft ballroom added in May 2022



Miami Valley Gaming (50% Ownership)

Property

- Located on 120 acres in Lebanon, OH (North of Cincinnati, south of Dayton)
- ~2,250 video lottery terminals¹ and four dining facilities
- Joint venture (50/50) with Delaware North

Completed two growth projects in 2022

- Expanded the outdoor gaming patio in June 2022 to allow for 196 more machines and to add an outdoor bar
- Converted existing buffet space into two new food venues and added incremental gaming space in July 2022





¹ Units as of 12/31/22

² For purposes of statutory requirements, slot machines are counted as 0.9 positions and table games are determined based on type of game (Craps tables have 10 positions, all others have 5 positions).

³ Investment funded from Rivers Des Plaines operating cash flow and debt facilities for joint venture and not funded by CDI

Capital Management

Capital management philosophy based on creating long-term shareholder value

Maintain broad and expedient access to the capital markets

■ Ideal target is 3.0x-4.0x net leverage - willing to go higher for a strategic investment

Engage in open and active dialogue with rating agencies and institutional investors Investments focused on creating long-term shareholder value

- Invest in organic investments to expand offerings in high growth areas with returns above cost of capital
- Pursue strategic acquisitions
- Dividends are considered annually by the Board of Directors based on the health of the Company
- Opportunistic share repurchases dependent upon free cash flow generation, leverage levels, and other investment opportunities to grow the business

Capital Projects

Projected Capital Investments			
Capital	2022 Actuals	2023 Forecast	
Maintenance	\$50 million	\$75 - 95 million	
Project	\$373 million	\$575 - 675 million	
Turfway ParkChurchill DownsDCGOwensboro/Ellis	Terre HauteDCG DowntownLouisiana HRMsVirginia	 Churchill Downs DCG Louisiana HRMs DCG Downtown Virginia Owensboro/Ellis New Hampshire 	

Capacity for Future Investments

- 4.2xTTM Bank Net Leverage as of December 31, 2022
- Significant balance sheet flexibility
- \$1.2 billion revolving credit facility
- Demonstrated ability to access debt markets with attractive rates / terms

Our investments have provided strong returns creating long-term shareholder value

Property	Year	Investment (\$ millions)	Payback Period
Ocean Downs Slot Floor Purchase	2017	\$13	< 2 years
Miami Valley Expansion	2017	\$5	< 2 years
Oxford Hotel & Floor Expansion	2017	\$27	< 6 years
Ocean Downs Expansion	2017	\$18	< 3 years
Derby City Gaming	2018	\$65	< 2 years







We have demonstrated M&A is a core discipline of our team

Typical M&A Target Screen

Regional casino assets with future growth potential
Well positioned competitively – existing gaming and future gaming expansion
Accretive to free cash flow and earnings per share with returns above cost of capital

And, we have shown our ability to be a disciplined seller of assets

Land Sales

Sold 61 acres of excess Calder land for \$26.5 million or \$434k per acre¹ in 2016

Sold 115.7 acres of excess Calder land for \$291 million or \$2.5 million per acre¹ in June 2022

Sold 326-acre Arlington property for \$197.2 million or \$605k per acre¹ in February 2023

Big Fish Games

Purchased for \$835 million² Dec. 2014

Sold for \$990 million² in Jan. 2018

> 50% levered IRR

Saratoga – New York and Colorado

Swapped 25% equity ownership in Saratoga – New York and Colorado for remaining 50% equity ownership in Ocean Downs Casino in Aug. 2018

¹ Excluding real estate commissions paid

² Gross, prior to settlement of working capital adjustments and transaction costs

CDI has returned over \$1.6 billion of capital to shareholders over the last 7 years

Dividends

- January 2023 was the 12th consecutive increase in the dividend per share
- \$152 million paid to shareholders in dividends over the last 7 years¹

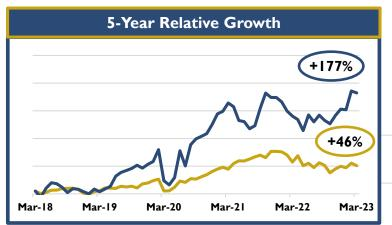
Share Repurchases

- Returned \$1.5 billion to shareholders through share repurchases over the last 7 years
 - Repurchased ~16.3 million shares at an average price of ~\$90 per share
- \$270.2 million remaining under the 2021 Stock Repurchase Plan on December 31, 2022

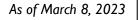
Reflects our long-term commitment to effectively return capital to shareholders unless there are more attractive growth opportunities

Capital Management

Churchill Downs Incorporated vs. S&P 500 10-Year Relative Growth



CAGR	5-Year	10-Year
CHDN	23%	27%
S&P 500	8%	10%



+1,021%



Environmental, Social, and Governance

CDI Approach to Environment, Social and Governance ("ESG")

ESG Committee established to lead ESG initiatives

- Cross-functional team led by CFO
- CDI's Nominating & Governance Committee provide oversight to the Committee and CDI leadership regarding CDI's ESG strategy
- Oversight of CDI's responsible gaming, compliance, environmental, health and safety, sustainability, corporate social responsibility, corporate governance and other efforts regarding public policy matters and commitments

Responsible Gaming

- CDI only operates in regulated gaming markets
- CDI promotes responsible gaming at all of our properties and online, for all of our products and services
- CDI's leadership team and CDI's Audit Committee of the Board of Directors provide oversight

Environment

- CDI is committed to environmental responsibility in the communities in which we operate
- CDI initiatives at properties to lessen energy and water usage, to decrease carbon emissions, and to responsibly manage waste are ongoing

Social

- CDI is investing in the communities in which we operate
- CDI supports its team members by assisting with funding of continuing education and pursuit of professional licenses and designations, various leadership programs, and programs to help those in need

Governance

- We strive to attract a Board with diversity of race and gender, as well as general diversity of background and experiences including financial, industry, and risk experience
- Each member of the Board brings unique skills and experiences to the team and plays a vital role in the direction of CDI

CDI Approach to Responsible Gaming

CDI is committed to promoting responsible gaming at all of our properties and online, for all of our products and services

Team Members

We provide the knowledge and skills regarding:

- Importance of responsible gaming
- CDI policies related to responsible gaming
- CDI policies regarding advertising and direct marketing
- How to actively recognize and respond to requests for information and to incidents

Customers and Guests

We provide information regarding:

- Self-restriction and self-exclusion programs to not receive direct marketing and to be denied access to any CDI property
- Education on how the games work, tips on how to play responsibly, and to provide referrals and support for problem gambling treatment

Monitoring

CDI's Audit Committee oversees compliance with responsible gaming regulations:

- Quarterly self reporting of property incidents by CDI Leadership Team
- Periodic internal audits reported to CDI's Audit Committee and state gaming regulators

Periodic state gaming regulator audits

CDI Approach to the Environment

We have ongoing initiatives at our properties:

- To lessen energy and water usage
- To decrease our carbon emissions
- To responsibly manage waste

Examples of these initiatives include:

- We are committed to installing LED lighting in all of our newly constructed properties and converting to LED lighting at our existing properties
- Our properties are implementing a wide range of recycling initiatives
- Our teams have enhanced the efficiency of our heating and cooling systems, including nightly setbacks, high
 efficiency compressors on HVAC equipment, and demand controlled ventilation at our properties
- We installed large pipes at Churchill Downs Racetrack to act as storage basins during heavy rainfalls, reducing an estimated 12 million gallons of wastewater overflows into the neighboring communities
- Eight of our properties have worked with Restaurant Technologies to utilize cooking oil recycling, reducing used cooking oil by 90,624 pounds annually

We are committed to reducing our impact on the environment in the communities in which we operate



CDI Approach to Social

CDI is investing in the communities in which we operate

- CDI contributes over \$6.3 million annually via grants and in-kind donations to over 750 organizations
- Each year, CDI donates Derby Week tickets and experiences to nonprofit fundraising auctions, resulting in > \$2.5 million raised to benefit various charitable causes
- Our team members demonstrate their commitment to our communities through toy and food drives, preparation of meals for those in need, and assisting nonprofits with a variety of volunteer initiatives like our School to Work Mentorship Program with Big Brothers Big Sisters of Kentuckiana
- Our Kentucky Oaks charitable initiative fundraises for women's health advocacy, primarily focused on breast and ovarian cancer
 - More than \$1 million raised for women's health advocacy since its inception
 - Partnerships with Norton Cancer Institute and Horse & Hope help to provide preventative access to underserved women, including those that work in the equine industry
 - Attendees are encouraged to incorporate pink or teal into their outfit and nearly 150 breast and ovarian cancer survivors march in the Survivors Parade



CDI supports its team members by assisting with funding of continuing education and pursuit of professional licenses and designations, various leadership programs, and programs to help those in need

- Our Business & Technology Rotational Program is a 2-year development track that provides a unique professional development and mentorship opportunity for young professionals to work with seniorlevel leaders
- CDI supports and encourages its team members to continue their academic growth by offering tuition reimbursement following one year of service
- The Helping Others Receive Support in Emergencies (HORSE) Program is a nonprofit charitable organization established by CDI to provide confidential emergency financial assistance to team members and their families in situations caused by unforeseeable and uncontrolled hardships



CDI Approach to Governance

Strong Board of Directors - nine highly qualified members that play a vital role in the direction of CDI

• 8 of 9 directors are independent

- Fully independent Audit and Compensation committees
- 3 of 9 independent directors are a woman or diverse Board includes financial, industry and risk management experts

Oversight by Board of Directors regarding critical governance responsibilities

- Risk Management
- Responsible Gaming
- Cyber Security

ESG

Code of Conduct

Single-class capital structure protects investor rights

Mandatory Board of Director retirement age of 72

Significant shareholder engagement throughout the year

- Institutional Investor's 2023 All-America Executive Team Ranking for mid-cap gaming and lodging:
- -#I Best Company Board
- -#2 Best CEO. Best CFO
- -#2 Best ESG

Policies and practices in place to protect the integrity of our business

- Anti-money laundering policy
- Anti-corruption policy

 Mandatory ethics and cybersecurity training for all full-time employees

Appendix

Management Team



Bill Carstanjen Chief Executive Officer

- Chief Executive Officer since Aug. 2014; Director since 2015
- President and COO, Mar. 2011 Aug. 2014; COO, Jan. 2009 Mar. 2011
- EVP, General Counsel & Chief Development Officer, July 2005 Dec. 2008
- Former Executive of GE
- Began career as attorney with Cravath, Swaine, & Moore LLP in NYC
- Columbia Law School



Bill Mudd

President and Chief Operating Officer

- Chief Operating Officer since Oct. 2015
- President and Chief Financial Officer, Aug. 2014 Oct. 2015
- Chief Financial Officer from Oct. 2007 to Aug. 2014
- I5-year multi-industry, multi-business background with GE
- Former Captain in the U.S. Army Reserves
- B.A. in Mathematics from Bellarmine University; MBA



Marcia Dall

Executive Vice President and Chief Financial Officer

- Chief Financial Officer since Oct. 2015
- Public company Chief Financial Officer for Erie Insurance Group / Erie Indemnity (Nasdaq: ERIE), Mar. 2009 to Oct. 2015
- 20+ year tenure with GE / GE Capital in finance / operational / executive roles
- B.S. in Accounting Indiana University; MBA Kellogg School of Management at Northwestern University; CPA

Board of Directors



Alex Rankin Chairman of the Board

- Independent Chairman since 2018
- Director since 2008
- Chairman of the Board of Sterling G.Thompson Company, LLC
- President of Upson Downs Farm, Inc.
- Chairman of James Graham Brown Foundation



Bill Carstanjen

- CEO since 2014: Director since 2015
- CDI President and COO, 2011 2014; COO, 2009 2011
- CDI EVP, General Counsel & Chief Development Officer, 2005 2008
- Former Executive of GE
- Began career as attorney with Cravath, Swaine, & Moore LLP in NYC



Ulysses Bridgeman, Jr.

- Director since 2012
- Owner and CEO of Heartland Coca-Cola Bottling Company
- Previously owner & CEO of various companies operating over 450 restaurants in 20 states
- From 1975 1987 played professional basketball for the Milwaukee Bucks and Los Angeles Clippers

Board of Directors (continued)



Andréa Carter

- Director since 2022
- Senior Executive Vice President and Chief Human Resources Officer for Global Payments, Inc. in Atlanta
- Extensive human resources executive experience with Habitat for Humanity, Ralph Lauren, Newell Rubbermaid, and The Home Depot



Robert Fealy

- Director since 2000
- Chair of Nominating and Governance Committee
- Managing Director of Limerick Investments, LLC
- Previously President, COO, and Director of The Duchossois Group



Doug Grissom

- Director since 2017
- Managing Director of Madison Dearborn Partners' Business & Government Software and Services team
- Previously with Bain Capital, McKinsey & Company and Goldman Sachs

Board of Directors (continued)



Daniel Harrington

- Director since 1998
- Chair of Compensation Committee
- President and CEO of HTV Industries, Inc.
- Extensive financial, accounting, and Chief Executive experience



Karole Lloyd

- Director since 2018
- Chair of Audit Committee and serves on the Nominating & Governance Committee
- Former Vice Chair and Southeast Regional Managing Partner for Ernst & Young LLP
- Serves on the Board of Directors of Aflac Inc.
- Handled mergers, IPOs, acquisitions, and divestures for EY



Paul Varga

- Director since 2020
- Former Chairman and CEO of Brown-Forman Corporation
- Serves on the Board of Directors of Macy's Inc.
- Considerable experience and expertise in corporate finance, building brand awareness, product development, marketing, and sales

Definition of Non-GAAP Financial Measures

Churchill Downs Incorporated (the "Company", "we", "our") uses non-GAAP measures as a key performance measure of the results of operations for purposes of evaluating performance internally. These measures facilitate comparison of operating performance between periods and help investors to better understand the operating results of the Company by excluding certain items that may not be indicative of the Company's core business or operating results. The Company believes the use of these measures enables management and investors to evaluate and compare, from period to period, the Company's operating performance in a meaningful and consistent manner. The non-GAAP measures are a supplemental measure of our performance that is not required by, or presented in accordance with, GAAP, and should not be considered as an alternative to, or more meaningful than, net income or diluted EPS (as determined in accordance with GAAP) as a measure of our operating results. We use Adjusted EBITDA to evaluate segment performance, develop strategy and allocate resources. We utilize the Adjusted EBITDA metric to provide a more accurate measure of our core operating results and enable management and investors to evaluate and compare from period to period our operating performance in a meaningful and consistent manner. Adjusted EBITDA should not be considered as an alternative to operating income as an indicator of performance, as an alternative to cash flows from operating activities as a measure of liquidity, or as an alternative to any other measure provided in accordance with GAAP. Our calculation of Adjusted EBITDA may be different from the calculation used by other companies and, therefore, comparability may be limited.

Adjusted EBITDA is defined as earnings before interest, taxes, depreciation and amortization, adjusted for the following: Adjusted EBITDA includes our portion of the EBITDA from our equity investments.

Adjusted EBITDA excludes:

- Transaction expense, net which includes:
 - Acquisition, disposition, and land sale related charges;
 - Direct online Sports and Casino business exit costs; and
 - Other transaction expense, including legal, accounting, and other deal-related expense;
- Stock-based compensation expense;
- Rivers Des Plaines' impact on our investments in unconsolidated affiliates from:
 - The impact of changes in fair value of interest rate swaps; and
 - Legal reserves and transaction costs;
- Asset impairments;
- Gain on Calder land sale;
- Legal reserves;
- Pre-opening expense; and
- Other charges, recoveries and expenses



Reconciliation from GAAP to Non-GAAP Financial Measures

Reconciliation of Comprehensive Income to Adjusted EBITDA

(in millions)	Three Months Ended December 31,		Years Ended December 31,	
	2022	2021	2022	2021
Net income (loss) attributable to CDI	1.0	43.3	439.4	249.1
Net loss attributable to noncontrolling interest	_	-	_	-
Net Income (loss) before noncontrolling interest	1.0	43.3	439.4	249.1
(Income) Loss from discontinued operations, net of tax	-	-	-	-
Income from continuing operations, net of tax	1.0	43.3	439.4	249.1
Additions:				
Depreciation and amortization	35.0	25.3	113.7	103.2
Interest expense	54.7	21.6	147.3	84.7
Income tax provision (benefit)	(4.1)	10.4	169.4	94.5
EBITDA	\$ 86.6	\$ 100.6	\$ 869.8	\$ 531.5
Adjustments to EBITDA:				
Selling, general and administrative:				
Stock-based compensation expense	\$ 8.3	\$ 7.4	\$ 31.8	\$ 27.8
Legal reserves	0.6	-	3.8	-
Other charges	1.7	-	7.4	0.2
Pre-opening expense and other expense	4.3	2.0	13.2	5.8
Other income, expense:				
Interest, depreciation and amortization expense related to	11.1	10.7	42.8	41.5
equity investments	11.1	10.7	42.0	41.3
Changes in fair value of Rivers Des Plaines' interest rate swaps	-	(4.9)	(12.6)	(12.9)
Rivers Des Plaines' recapitalization and transactions costs	-	1.3	0.6	9.9
Other charges and recoveries, net	-	-	1.0	-
Gain on Calder land sale	-	-	(274.6)	-
Transaction expense, net	34.7	5.8	42.1	7.9
Asset Impairments	33.4	4.1	38.3	15.3
Total adjustments to EBITDA	94.1	26.4	(106.2)	95.5
Adjusted EBITDA	\$ 180.7	\$ 127.0	\$ 763.6	\$ 627.0
Adjusted EBITDA by segment:				
Live and Historical Racing	\$ 61.2	\$ 30.6	\$ 287.5	\$ 175.0
TwinSpires	25.0	12.9	114.1	82.7
Gaming	112.4	99.0	421.9	411.9
Total segment Adjusted EBITDA	198.6	142.5	823.5	669.6
All Other	(17.9)	(15.5)	(59.9)	(42.6)
Total Adjusted EBITDA	\$ 180.7	\$ 127.0	\$ 763.6	\$ 627.0